

DISCLAIMER



Certain oral and written statements contained or incorporated by reference in this presentation, including information as to the future financial or operating performance of the Company and its projects, constitute forward-looking statements. All statements, other than statements of historical fact, are forward-looking statements. The words "believe", "expect", "anticipate", "contemplate", "target", "plan", "intend", "continue", "budget", "estimate", "may", "will", "schedule" and similar expressions identify forward-looking statements.

Forward-looking statements include, among other things, statements regarding targets, estimates and assumptions in respect of nickel, gold or other metal production and prices, operating costs and results, capital expenditures, mineral reserves and mineral resources and anticipated grades and recovery rates. Forward-looking statements are necessarily based upon a number of estimates and assumptions related to future business, economic, market, political, social and other conditions that, while considered reasonable by the Company, are inherently subject to significant uncertainties and contingencies. Many known and unknown factors could cause actual events or results to differ materially from estimated or anticipated events or results reflected in such forward-looking statements. Such factors include, but are not limited to: competition; mineral prices; ability to meet additional funding requirements; exploration, development and operating risks; uninsurable risks; uncertainties inherent in ore reserve and resource estimates; dependence on third party smelting facilities; environmental regulation and liability; currency risks; effects of inflation on results of operations; factors relating to title to properties; native title and aboriginal heritage issues; dependence on key personnel; and share price volatility and also include unanticipated and unusual events, many of which are beyond the Company's ability to control or predict.

The Company disclaims any intent or obligation to update any forward-looking statements, whether as a result of new information, future events or results or otherwise. All forward-looking statements made in this presentation are qualified by the foregoing cautionary statements. Investors are cautioned that forward-looking statements are not guarantees of future performance and, accordingly, not to put undue reliance on such statements.

Independence Group NL

ABN 46 092 786 304

FINANCIAL SUMMARY



Capital Structure: ASX 200 Code: IGO

232.9M shares

Financials: Market Cap. (28/2/13): A\$1,041M

Cash (end Dec Qtr 2012):

A\$102.1M

Debt (end Dec Qtr 2012):

(A\$16.2M)

FY13 H1 NPBT:

A\$23.5M

FY13 H1 NPAT:

A\$16.5M

Substantial shareholders: 63 Institutions in Top 100

Dividends: Interim dividend (28 Mar 2013) 1c

Total Dividends Paid to Date A\$86.7M

FINANCING FACILITY



Protection Against Uncertainty

New Facility National Australia Bank A\$170M

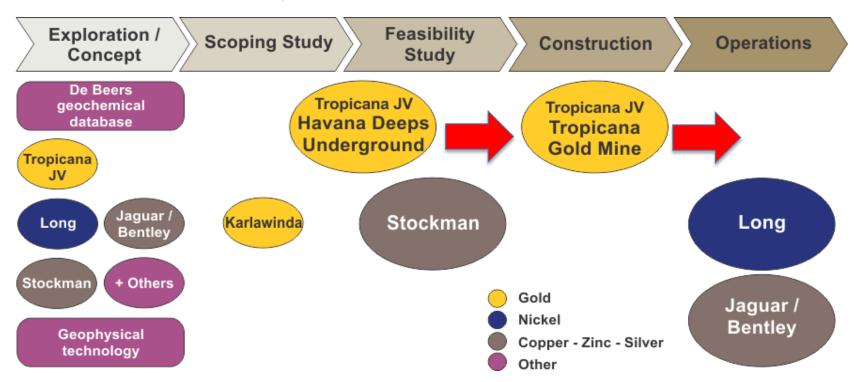
- A\$130M Revolving Corporate Loan
 - Available on a "as needs" basis
 - Expires 31 Dec 2015
- A\$20M Asset Finance
 - Replacement of an existing A\$15M asset finance agreement
- A\$20M Contingent Instrument Facility
 - To free up liquidity in relation to cash backed bonds
 - No Gold or Currency Hedging required
 - Provides for the smooth delivery of the Tropicana Gold Project
 - Protection Against Economic Uncertainty and Commodity Price fluctuations



IGO ASSET PIPELINE



 Combination of low cost cash flows from current operating mines with significant long-life development projects and highly prospective exploration



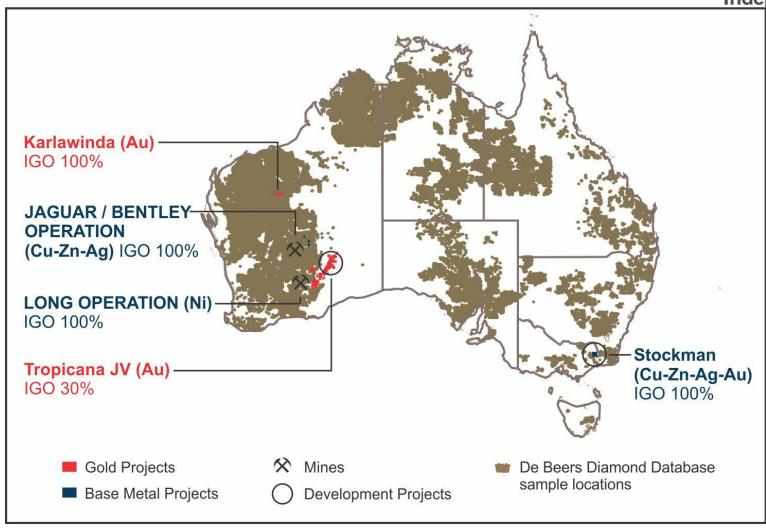
 Highly complementary management and technical capabilities, with proven successful track records of exploration, project management and operations



IGO MAJOR PROJECTS



Independence Group







IGO 30%, AGA 70%, MANAGER

NEW AUSTRALIAN GOLD PROVINCE UNDER SAND DUNES





Regional drilling

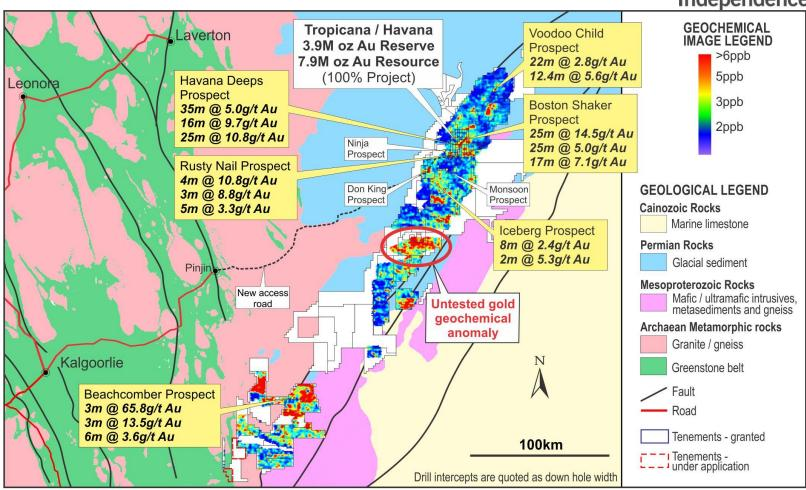
First Ore Mark Up - Havana Pit





IGO 30%, AGA 70%, MANAGER

Independence Group



References: IGO & AGA 4/12/2012 ASX Releases for Tropicana Gold Project Mineral Resource Estimate IGO & AGA 27/7/2011 ASX Releases for Reserve Estimate







Independence Group

IGO 30%, AGA 70%, MANAGER

PROJECT UNDER CONSTRUCTION:

- Project 75% complete at 31st December 2012**
- First production estimated December Qtr 2013
- Updated CAPEX Estimate IGO share A\$246M A\$254M
- IGO Spend A\$152M Estimate A\$100M remaining**
- ➤ IGO attributable production years 1-3⁻: 141-147,000 oz Au pa
- > Cash costs years 1-3⁻: A\$590-630/oz Au
- Recent gold price (28/2/2013): A\$1,556/oz
- Resources IGO 30% Share: 2.4M oz Au#
- Reserves IGO 30% Share: 1.2M oz Au*
- Combined land position of 13,480sq km

References: ^ IGO 11/11/2010 ASX Releases for Tropicana Gold Project Development Approval (real terms as at 2010)
IGO & AGA 4/12/2012 for ASX Releases for Tropicana Gold Project Mineral Resource Estimate

- * IGO & AGA 27/7/2011 ASX Releases for Reserve Estimate
- ~ AGA 31/1/2013 ASX Release Tropicana Gold Project Update
- ** IGO 31/1/2013 ASX Release Quarterly Report to 31 December 2012



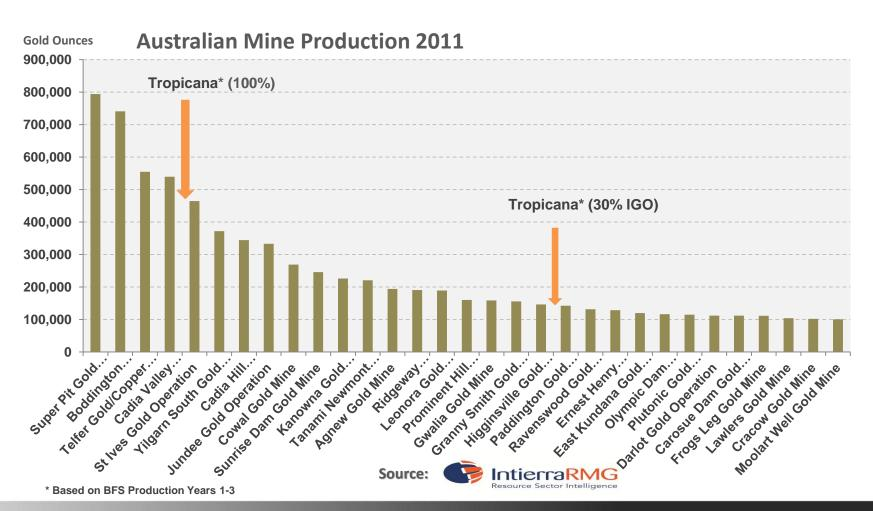
CASA approved Aerodrome
1.5 hour flight time from Perth





Independence Group

IN 2011 DOMESTIC GOLD PRODUCTION >100KOZ





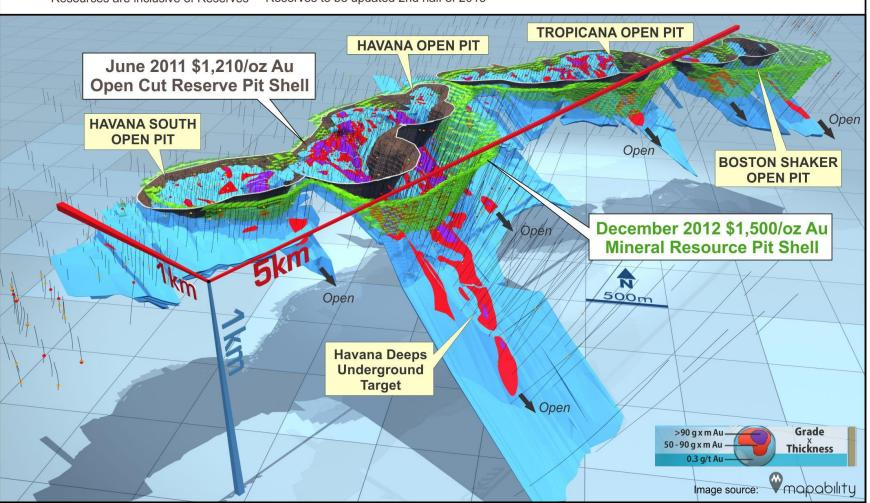


UPSIDE STUDIES & POTENTIAL

Independence Group

100% Project - December 2012 Mineral Resource*: 118.0Mt @ 2.1g/t Au - 7.89Moz (A\$1,500/oz) June 2011 Open Pit Reserve^: 56.4Mt @ 2.2g/t Au - 3.91Moz (A\$1,210/oz)

* Resources are inclusive of Reserves ^ Reserves to be updated 2nd half of 2013

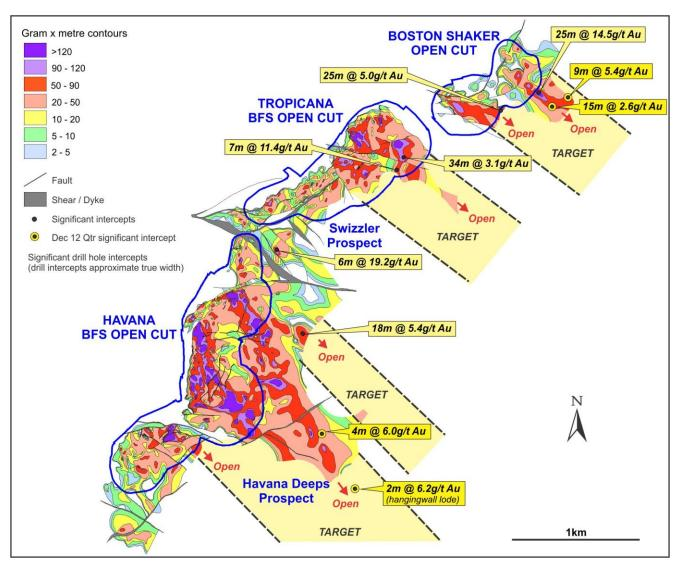






SIGNIFICANT DOWN PLUNGE POTENTIAL

Independence Group



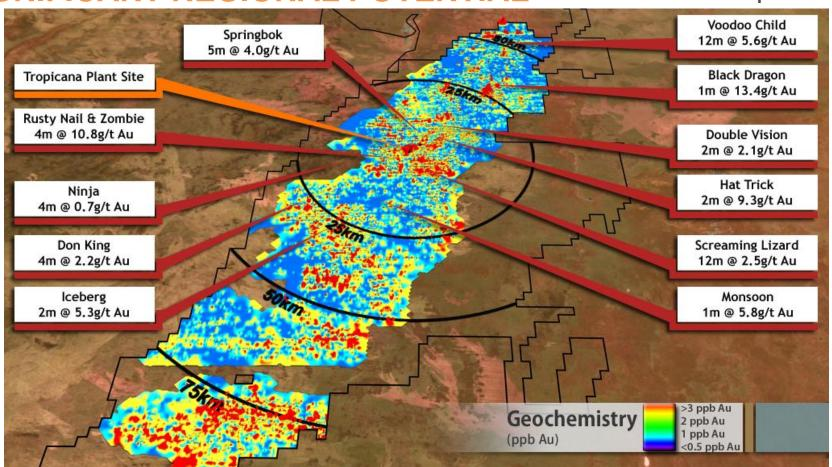
Drill widths approximate true widths





SIGNIFICANT REGIONAL POTENTIAL

Independence Group



- > Tenement Area 13,480 km²
- Geochem Coverage over 7,000 km²
- Geochem Based Prospects ~ 60

- Of the 60 Geochem Prospects ~ 32 have been drilled with RC or DD
- Of the 32 Prospects drilled ~14 have drill intercepts > 5g/t Au





FLY THROUGH

Independence Group





Tropicana Gold Mine





- Record^ Annual 2012 Production 9,995t Ni (2011/12 Guidance 8,800-9,200t Ni).
- IGO produced over 83,000t Ni since acquisition.
- June 2012 Ore Reserve 41,900t Ni and Mineral Resource 76,600t Ni.
- Exploration success continues to add to Mining Inventory

LONG NICKEL OPERATION	2011/12 ACTUAL	2012/13 GUIDANCE	FY13 H1 ACTUAL
Production (Payable Ni Tonnes)	9,995	9,200 – 9,600	5,597
*Cash Costs (A\$/lb Ni)	\$4.74	\$4.80 - \$5.00	\$4.33
Tonnes	282,177	260,000 - 280,000	142,483

^{*} Cash Costs are reported based on Payable Metal Including Royalties

Hedging: FY13 200 Ni tonnes per month @ A\$12.17/lb

References:

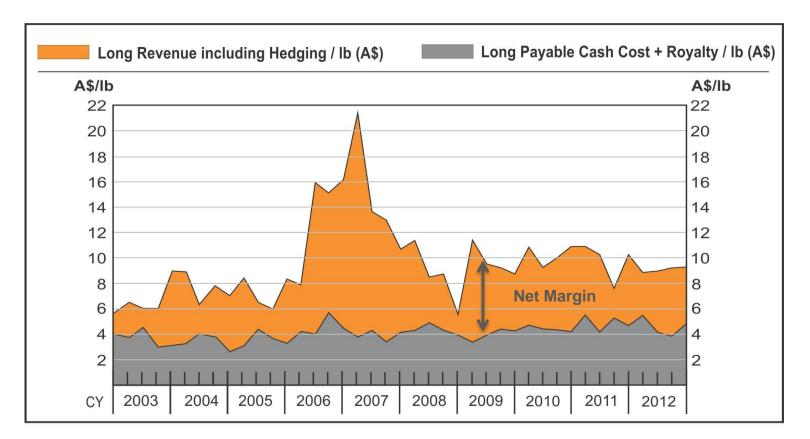
IGO 29/8/2012 ASX Release for 2012 Financial Year Full Year Result and Final Dividend IGO 31/10/2012 ASX Release for Quarterly Activities Report to 30 September 2012 IGO 31/01/2013 ASX Release for Quarterly Activities Report to 31 December 2012 IGO 19/10/2012 Annual Report for Long Nickel Mine Mineral Resource and Ore Reserve Statement

[^]Record during the ten years of IGO ownership



CELEBRATING 10Yrs OF LOW COST NICKEL PRODUCTION

Independence Group



10 YEAR PRODUCTION AVERAGE


Cash Cost + Royalties A\$4.12/lb

Realised Ni Price A\$10.06/lb





INNOVATIVE RESEARCH AND DEVELOPMENT



Nickel sulphides are very conductive and can be detected using electromagnetic geophysicial technology.



High powered TEM transmitter

exclusive to IGO

- 10 x more powerful than conventional systems.
- Doubles search radius detection up to 200m.
- Cleaner data.
- More accurate targeting.

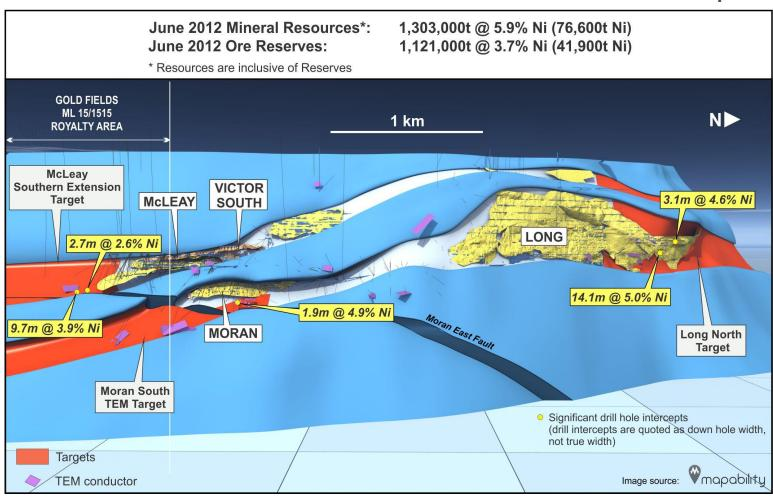


Down hole TEM probe

- 200m search radius.
- 3D visualisation of massive NiS targets.

Independence Group

DEPOSITS & TARGETS LONGITUDINAL PROJECTION



References:

IGO 19/10/2012 ASX Release: Annual Report for Long Nickel Mine Mineral Resource and Ore Reserve Statement IGO 31/1/2013 ASX Release: Quarterly Activities Report to 31 December 2012



JAGUAR OPERATION (IGO 100%)

Independence Group

PRODUCTION UPDATE & OPERATIONAL IMPROVEMENTS

ZINC-COPPER-SILVER OPERATION	ACTUAL 2011/12	GUIDANCE 2012/13	FY 13 H1 ACTUAL
Production (Zn Tonnes)	16,569	27,000 - 28,000	15,630
Production (Cu Tonnes)	7,257	5,000 - 6,000	2,567
Production (Ag ozs)	577,726	700,000 - 800,000	456,489
*Cash Costs (A\$/lb Zn)	\$0.58	\$0.40 - \$0.60	\$0.53

^{*} Cash costs are reported based on payable metal including royalties

References:

IGO 29/8/2012 ASX Release for 2012 Financial Year Full Year Result and Final Dividend IGO 31/10/2012 ASX Release for Quarterly Activities Report to 30 September 2012 IGO 31/01/2013 ASX Release for Quarterly Activities Report to 31 December 2012

- Switch from contract to owner operator mining
- Senior management changes
- Value creation mentality instilled
- Proactive mining plan adaptive to market conditions
- Operational flexibility 2 years of developed ore at Bentley
- Improved mining fleet reliability
- Reduced power costs at Bentley
- Successfully commissioned HMS plant
- Improved Concentrate Offtake Terms

PRODUCTION UPDATE & OPERATIONAL IMPROVEMENTS



HEAVY MEDIA SEPARATION PLANT

- Removes waste rock from diluted ore and stringer sulphides.
- Increases mill head-grade resulting in reduced processing costs.



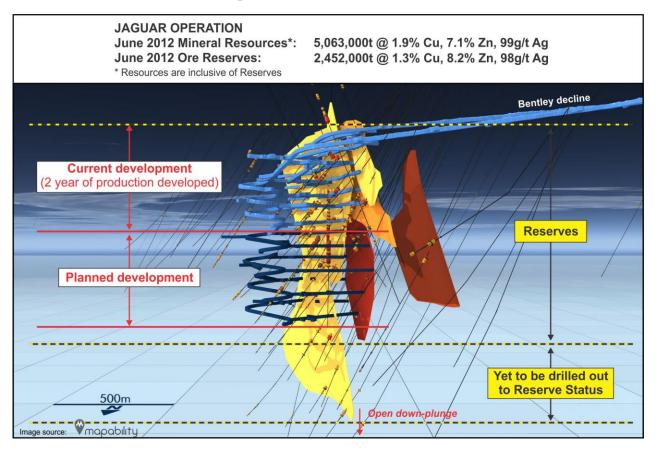
- Total tonnes treated 95,108t
- Removed 40,187 t of waste from ore feed(42%)
- HMS Cu feed upgraded by 61.2%
- HMS Zn feed upgraded by 62.0% (from 24/4/2012 to 17/11/2012)



BENTLEY DEPOSIT

Independence Group

- New high grade mining plan
- 2 years of developed long hole ore (lower cost)



Reference: IGO ASX Release 19/10/2012 for Annual Report: Jaguar/Bentley Operation Mineral Resource and Ore Reserve Statement

BENTLEY DEPOSIT



Discovered – 2008 Development – 2011 First Stoping – Sept Qtr 2012



Bentley - Mineral Resource	Total Tonnes	Cu %	Zn %	Ag g/t	Au g/t
Total Resource	2,914,000	1.9	10.2	134	0.7
Bentley - Contained Metal		Cu t	Zn t	Ag Moz	Au oz
Total Resource		55,600	298,600	12.6	68,000

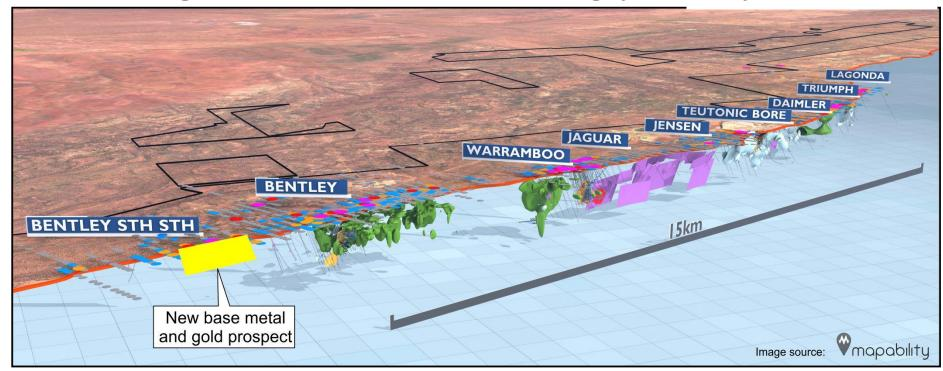
Reference: IGO ASX Release 19/10/2012 for Annual Report: Jaguar/Bentley Operation Mineral Resource and Ore Reserve Statement

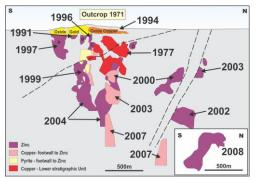
- Early production has yielded a positive reconciliation against Ore Reserve
- +33% ore tonnes, +48% Zn metal, +33% Cu metal (as of 30 Sept 2012 against Ore Reserve)



- Under-explored 50km long prospective Cu-Zn-Ag VMS corridor.
- **Independence Group**

- High Prospectivity around existing 3 mines.
- Six Cu-Zn-Ag alteration anomalies under- cover being systematically tested.





Golden Grove Gossan Hill: discovery history

Bentley Deposit Scale Comparison

FLY THROUGH



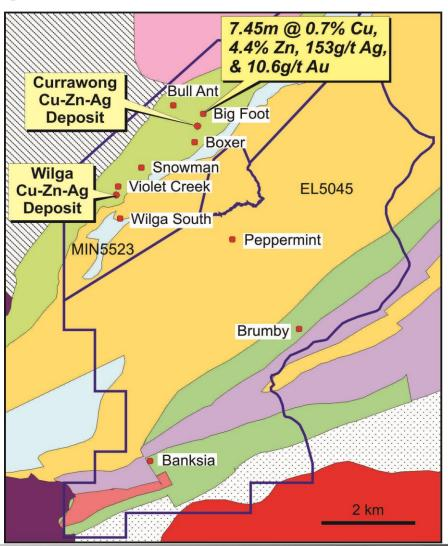


Jaguar



Independence Group

OVERVIEW



- Located 300km NE of Melbourne
- Project Area 335 km²
- Maiden Ore Reserve at Wilga and Currawong
- Recent gold discovery at Bigfoot Prospect, 300m north of Currawong Deposit.
- Regional Exploration potential for VMS and Gold Deposits



Currawong Deposit

June 2012 Mineral Resources: 10,329,000t @ 2.0% Cu, 4.0% Zn, 40g/t Ag, 1.1g/t Au
January 2013 Ore Reserves: 7,333,000t @ 2.2% Cu, 4.1% Zn, 40g/t Ag, 1.2g/t Au

* Resources are inclusive of Reserves

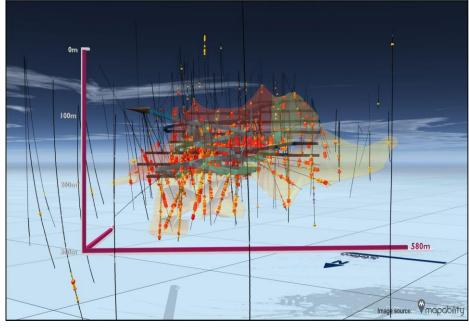


Wilga Deposit

Independence Group

June 2012 Mineral Resources: 3,657,000t @ 2.3% Cu, 4.9% Zn, 32g/t Ag, 0.5g/t Au January 2013 Ore Reserves: 1,099,000t @ 2.5% Cu, 5.3% Zn, 30g/t Ag, 0.5g/t Au

* Resources are inclusive of Reserves



Stockman	Total Tonnes	Cu %	Zn %	Ag g/t	Au g/t
Total Ore Reserve	8,432,000	2.3	4.3	39	1.1
Total Resource	13,986,000	2.1	4.3	38	1.0

Reference: IGO ASX Release 19/10/2012 for Annual Report: Stockman Project Mineral Resource Statement

IGO ASX Release 31/01/2013 for Quarterly Activities Report to 31 December 2012 for Ore Reserve Estimate

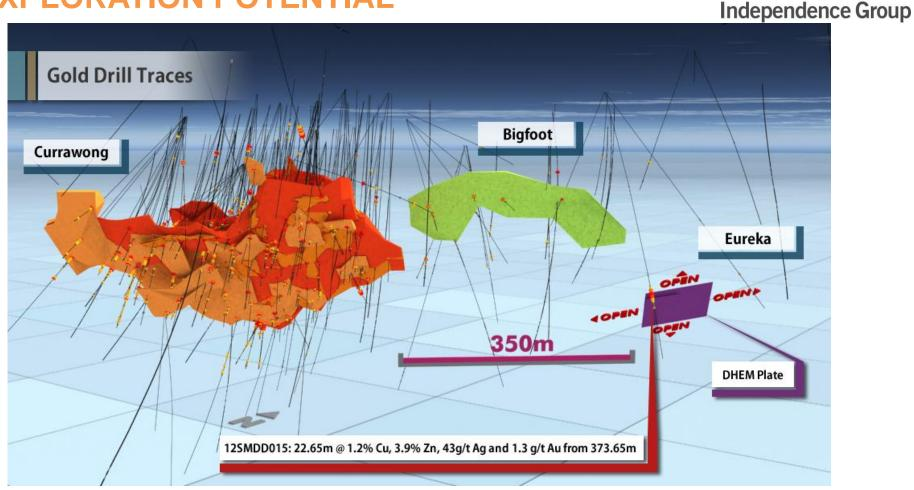
FEASIBILITY STUDY





- Two underground mines Wilga and Currawong
- Feeding a 1Mtpa flotation plant over 9 years
- LOM Payable Metals 144,000t Cu, 229,000t Zn, 4.1Moz Ag & 44,000oz Au
- Recent gold discovery at Bigfoot prospect, 300m north of Currawong deposit, a potential game changer
- Enhanced Feasibility Study underway

EXPLORATION POTENTIAL

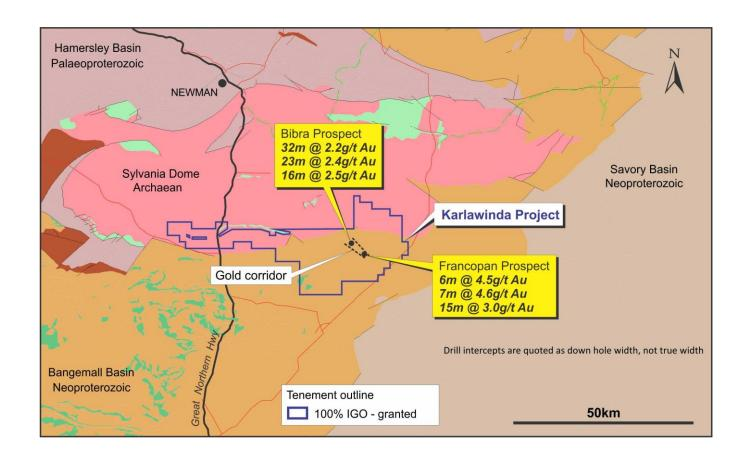


- Near mine high grade "Bigfoot style" mineralisation
- Significant untested potential for VMS and Gold deposits
- Historical 1970s regional exploration never assayed for gold
- IGO high powered TEM system detected New "Eureka" target below Bigfoot

KARLAWINDA GOLD PROJECT (IGO 100%)



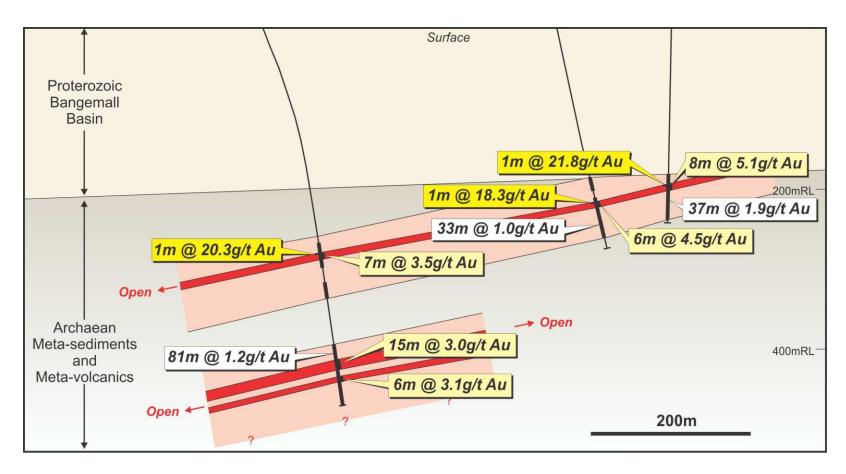
- New Gold Province in Western Australia's "Iron Ore Country"
- No historical gold workings
- Close to infrastructure: major town, airport, sealed roads, major highway, gas pipeline, fresh water
- Similar geological setting to Tropicana



KARLAWINDA GOLD PROJECT (IGO 100%)

FRANCOPAN PROSPECT DISCOVERY





Drill intercepts are quoted as down hole widths, and not true widths

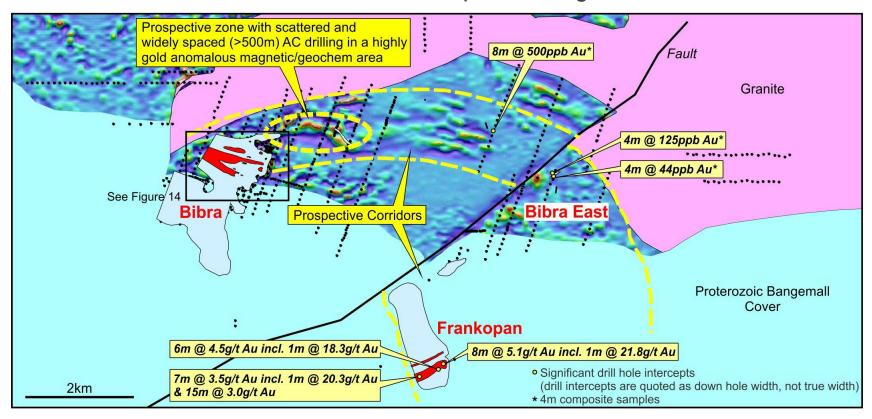


KARLAWINDA GOLD PROJECT (IGO 100%)

Independence Group

PROSPECTIVE GOLD CORRIDOR

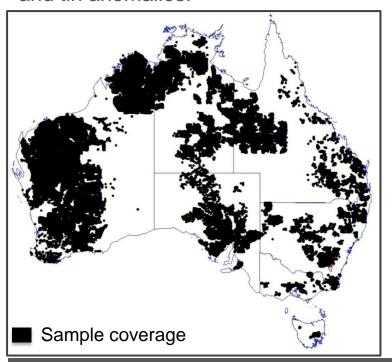
- Scoping Study commenced.
- Current Mineral Resource 674,300 oz Au
- Potential to increase resources down dip and along strike.



Reference: IGO 28/06/2012 ASX Release for Karlawinda Gold Project Mineral Resource Estimate

DE BEERS DATABASE (IGO 100%)

- Independence Group
- Long term exploration asset to find new Australian mineral camps.
- 293,000 geochemical samples collected by De Beers over 30 years.
- IGO analysing samples for 57 elements including Ni, Cu, Pb, Zn, Au, Ag, Pt, Pd, U, rare earths, Sn, Li, K etc.
- Over 49,000 samples analysed to date generating numerous geochemical anomalies.
- IGO has pegged a number of previously unknown gold, copper, zinc and tin anomalies.





Sample storage

No buy-back or royalties in future mineral discoveries


DE BEERS DATABASE (IGO 100%)

UNLOCKING THE POTENTIAL



- De Beers Targets Under Review
 - 69 Gold Anomalies
 - 26 Base Metal Anomalies
 - 16 Other/Strategic Metal Anomalies

Anomalous base metal and sulphur rich gossan found by Independence Group geologists following upstream from a De Beers stream sediment sample

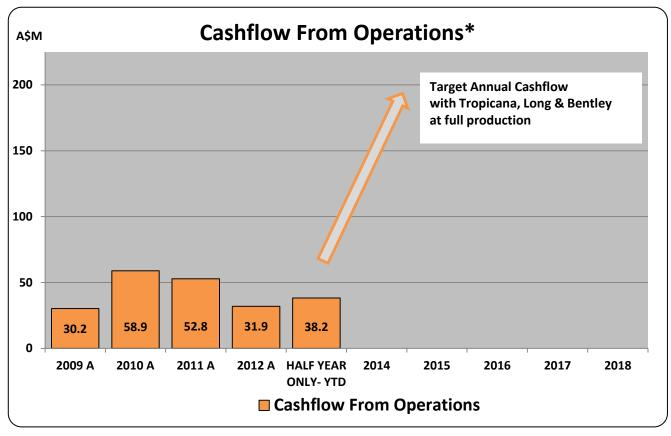


IGO STRATEGIC OBJECTIVES

➤ Future Target : Sustainable Annual A\$ 200M Cash flow from Operations



Independence Group



* Cashflow from Operations does not allow for deductions of Exploration, Development or Capital Costs from operating cashflow.

- 3 Operating Mines
 - Tropicana (IGO 30%)
 - Long Nickel Operation (100%)
 - Jaguar Base Metal Operation (100%)

- Project Development Pipeline
 - Stockman
 - Karlawinda

Exploration

- Near Mine Extensions
- Brownfields
- Greenfields

IGO TRANSFORMATION

GROWING A GREAT AUSTRALIAN MINING COMPANY

- Planning for the Next Ten Years
 - Continue and Improve our excellent safety record
 - Target annual sustainable A\$200M Cashflow from Operations
 - Target Low cash costs Long: A\$4.80-5.00lb Ni
 Jaguar: A\$0.30-0.50lb Zn
 Tropicana A\$580-630oz Au
 - Innovation in mining, metallurgy and exploration
 - Find the "Big One"
 - New Australian Precious or Base Metal Discoveries
 - New High Grade Gold Argentina
 - Pay consistent dividends



INDEPENDENCE GROUP

CONTACT DETAILS



Perth Office Chris Bonwick, Managing Director

Suite 4, Level 5, South Shore Centre 85 South Perth Esplanade

South Perth, Western Australia, 6151

PO Box 496, South Perth,

Western Australia, 6951


Telephone: +61 8 9238 8300

Facsimile: +61 8 9238 8399

Email: <u>contact@igo.com.au</u>

Website: <u>www.igo.com.au</u>

ASX Code: IGO





APPENDIX RESERVES AND RESOURCES STATEMENTS



Independence Group

LONG	NICKEL (DPERAT	ION						
	Mineral Reso	urces 30 J	une 201	2		Ore Reserv	ve 30 June	2012	
	Cu	t-off 1% Ni				at Econ	omic Ni Cut-o	ff	
	Classification	Tonnes	Ni%	Ni Tonnes		Classification	Tonnes	Ni%	Ni Tonnes
LONG	Measured	47,000	3.7	1,700	LONG				
	Indicated	220,000	5.1	11,200		Proven	5,000	3.0	100
	Inferred	167,000	5.1	8,600		Probable	91,000	2.6	2,400
	Total	434,000	5.0	21,500		Total	96,000	2.6	2,500
MORAN	Measured	-	-	-	MORAN				
	Indicated	498,000	7.1	35,300		Proven	-	-	-
	Inferred	11,000	5.3	600		Probable	768,000	4.1	31,700
	Total	509,000	7.0	35,900		Total	768,000	4.1	31,700
VICTOR	Measured	-	-	-	VICTOR				
SOUTH	Indicated	53,000	7.3	3,900	SOUTH	Proven	-	-	-
	Inferred	34,000	1.5	500		Probable	55,000	4.2	2,300
	Total	87,000	5.1	4,400		Total	55,000	4.2	2,300
McLEAY	Measured	49,000	7.2	3,600	McLEAY				
	Indicated	145,000	5.5	7,900		Proven	63,000	2.4	1,500
	Inferred	79,000	4.2	3,300		Probable	139,000	2.8	3,900
	Total	273,000	5.4	14,800		Total	202,000	2.7	5,400
GRAND TO		1,303,000	5.9	76,600	GRAND TO		1,121,000	3.7	41,900
Reference:	IGO 19/10/2012 Annu	ual Report - Long Op	peration Minera	al Resource and Ore	Reserve Statemen	t			



	Mineral Res	OURCOS			Ore Rese	rvoc	
	December	2012			June 20	011	
			Contained				Contained
	Tonnes	Grade	Gold		Tonnes	Grade	Gold
Classification	(Mt)	(g/t) ¹	(Moz) ²	Classification	(Mt)	(g/t) ³	(Moz) ⁴
Measured	29.8	2.1	2.03				
Indicated	76.4	2.0	4.78	Proven	25.8	2.3	1.90
Inferred	11.9	2.8	1.08	Probable	30.6	2.0	2.01
TOTAL	118.0	2.1	7.89	TOTAL	56.4	2.2	3.91
Notes:							
(1) Cut-off: 0.3g/t Au fo	r transported and sapro	lite, 0.4g/t Au for tr	ansitional and fresh m	aterial, 1.73 g/t Au undergrou	nd.		
(2) Havana, Tropicana a	nd Boston Shaker A\$1,5	00/oz Au optimisat	ion.				
(3) Cut-off: 0.4g/t Au fo	r transported and upper	saprolite, 0.5g/t Au	u for lower saprolite, (0.6g/t Au for saprock, 0.7g/t Au	fresh ore.		
(4) A\$1,210/oz Au optim	nisation.						
References:				Project Mineral Resource E	stimate		
	IGO & AGA 27/7/20	011 ASX Release	for Ore Reserve Esti	imate			



JAGU	AR / BEN	ITLEY	OPEF	RATIO	N		JAGU	AR / BEN	ITLEY	OPE	ERAT	TION	
	Mineral	Resource	es 30 J	une 20	12			Ore Re	serve 30) June	2012		
	Classification	Tonnes	Cu%	Zn%	Ag g/t	Au g/t		Classification	Tonnes	Cu%	Zn%	Ag g/t	Au g/t
JAGUAR	Measured	429,000	2.5	4.4	61	-	JAGUAR	Proven	73,000	1.9	0.5	15	-
	Indicated	129,000	1.8	2.6	32	-		Probable	6,000	1.5	0.4	10	-
	Inferred	31,000	2.6	2.7	43	-		Total	79,000	1.8	0.4	14	
	Stockpiles	6,000	1.9	3.7	54	-							
	Total	595,000	2.3	3.9	54		BENTLEY	Proven	-	-	-	-	-
								Probable	2,373,000	1.3	8.5	100	0.5
BENTLEY	Measured	-	-	-	-	-		Total	2,373,000	1.3	8.5	100	0.5
	Indicated	2,118,000	1.7	10.5	125	0.7							
	Inferred	795,000	2.5	9.6	160	0.9							
	Stockpiles	1,000	0.8	6.5	66	0.3	GRAND TO	TAL	2,452,000	1.3	8.2	98	
	Total	2,914,000	1.9	10.2	134	0.7							
		Mineral Res	ources -	August 2	009								
TEUTONIC	Measured	-	-	-	-	-							
BORE	Indicated	946,000	1.7	3.6	65	-							
	Inferred	608,000	1.4	0.7	25	-							
	Total	1,554,000	1.6	2.5	49	-							
GRAND TO	TAL IGO 19/10/2012 Anni	5,063,000	1.9	7.1	99								



STOC	KMAN	PROJ	JEC	Τ									
Mineral Res	sources 30 Ju	ine 2012						Ore Reserve	January	2013			
	Classification	Tonnes	Cu%	Zn%	Ag g/t	Au g/t		Classification	Tonnes	Cu%	Zn%	Ag g/t	Au g/t
CURRAWONG	Indicated	9,548,000	2.0	4.2	42	1.2		Proven	0	0	0	0	0
	Inferred	781,000	1.4	2.2	23	0.5		Probable	7,333,000	2.2	4.1	40	1.2
	Total	10,329,000	2.0	4.0	40	1.1		Total	7,333,000	2.2	4.1	40	1.2
WILGA	Indicated	2,987,000	2.0	4.8	31	0.5		Proven	0	0.0	0.0	0	0.0
	Inferred	670,000	3.7	5.5	34	0.4		Probable	1,099,000	2.5	5.3	30	0.5
	Total	3,657,000	2.3	4.9	32	0.5		Total	1,099,000	2.5	5.3	30	0.5
GRAND TOTA	AL	13,986,000	2.1	4.3	38	1.0			8,432,000	2.3	4.3	39	1.1
* Inferred Au g	grades for Wilga												
Reference:	IGO 19/10/2012 A	Annual Report	-Stockn	nan Pro	oject Min	eral Reso	ur	ce Statement					
	IGO 31/01/2013 A	SX Release for	Quarte	rly Act	ivities Re	port 20 3	1 D	ecember 2012 fo	r Ore Reserv	e Estim	ate		



KARLAWINDA GOLD PROJECT : BIBRA DEPOSIT (INFERRED RESOURCES - JUNE 2012)

(Mt)		
\ <i>\</i>	(g/t)	(oz)
2.2	1.1	77,100
0.9	1.1	31,000
1.9	1.1	63,600
2.1	1.0	68,200
7.1	1.1	239,900
11.4	1.1	434,300
18.5	1.1	674,300
	0.9 1.9 2.1 7.1 11.4	0.9 1.1 1.9 1.1 2.1 1.0 7.1 1.1 11.4 1.1 18.5 1.1

COMPETENT PERSONS STATEMENTS



Notes:

The information in this summary presentation that relates to Exploration Results is based on information compiled by Mr Christopher M Bonwick who is a full-time employee of the Company and is a member of the Australasian Institute of Mining and Metallurgy. Mr Bonwick has sufficient experience which is relevant to the style of mineralisation and type of deposit under consideration and to the activity which he is undertaking to qualify as a Competent Person as defined in the 2004 Edition of the 'Australasian Code for Reporting of Exploration Results, Mineral Resources and Ore Reserves'. Mr Bonwick consents to the inclusion in the report of the matters based on his information in the form and context in which it appears.

The information in this summary presentation that relates to Mineral Resources or Ore Reserves is a compilation of previously published data for which Competent Persons consents were obtained. Their consents remain in place for subsequent releases by Independence Group NL of the same information in the same context, until the consent is withdrawn or replaced by a subsequent report and accompanying consent. Public releases to the ASX of Mineral Resources or Ore Reserves have been referenced on each slide in this summary presentation, in accordance with clause 5 of the 2004 edition of the 'Australasian Code for Reporting of Exploration Results, Mineral Resources and Ore Reserves'. These references include the Competent Persons consent for each Mineral Resource or Ore Reserve.