

FY23 Results Presentation

IGO Limited

31 August 2023 IGO LIMITED | ASX: IGO

Cautionary Statements & Disclaimer



- This presentation has been prepared by IGO Limited ("IGO")
 (ABN 46 092 786 304). It should not be considered as an offer
 or invitation to subscribe for or purchase any securities in IGO
 or as an inducement to make an offer or invitation with
 respect to those securities in any jurisdiction.
- This presentation contains general summary information about IGO. The information, opinions or conclusions expressed in the course of this presentation should be read in conjunction with IGO's other periodic and continuous disclosure announcements lodged with the ASX, which are available on the IGO website. No representation or warranty, express or implied, is made in relation to the fairness, accuracy or completeness of the information, opinions and conclusions expressed in this presentation.
- This presentation includes forward looking information regarding future events, conditions, circumstances and the future financial performance of IGO. Often, but not always, forward looking statements can be identified by the use of forward-looking words such as "may", "will", "expect". "intend", "plan", "estimate", "anticipate", "continue" and "quidance", or other similar words and may include statements regarding plans, strategies and objectives of management, anticipated production or construction commencement dates and expected costs or production outputs. Such forecasts, projections and information are not a guarantee of future performance and involve unknown risks and uncertainties, many of which are beyond IGO's control, which may cause actual results and developments to differ materially from those expressed or implied. Further details of these risks are set out below. All references to future production and production guidance made in relation to IGO are subject to the completion of all necessary feasibility studies, permit applications and approvals, construction, financing arrangements and access to the necessary
- infrastructure. Where such a reference is made, it should be read subject to this paragraph and in conjunction with further information about the Mineral Resources and Ore Reserves, as well as any Competent Persons' Statements included in periodic and continuous disclosure announcements lodged with the ASX. Forward looking statements in this presentation only apply at the date of issue. Subject to any continuing obligations under applicable law or any relevant stock exchange listing rules, in providing this information IGO does not undertake any obligation to publicly update or revise any of the forward-looking statements or to advise of any change in events, conditions or circumstances on which any such statement is based.
- There are a number of risks specific to IGO and of a general nature which may affect the future operating and financial performance of IGO and the value of an investment in IGO including and not limited to economic conditions, stock market fluctuations, commodity demand and price movements, access to infrastructure, timing of environmental approvals, regulatory risks, operational risks, reliance on key personnel, reserve and resource estimations, native title and title risks, foreign currency fluctuations and mining development, construction and commissioning risk. The production guidance in this presentation is subject to risks specific to IGO and of a general nature which may affect the future operating and financial performance of IGO.
- Quarterly Financial Results are unaudited. All currency amounts are in Australian Dollars unless otherwise noted. Net Cash is cash balance less outstanding debt, Net Debt is outstanding debt less cash balances.
- Nickel cash costs are reported inclusive of royalties and after by-product credits on a per unit of payable metal basis, unless otherwise stated.
- Lithium cash costs reported as COGS (cash costs of goods

- sold) per tonne sold are inclusive of ore mining costs, processing, general and administrative, selling & marketing and inventory movements.
- Lithium cash costs (production) are reported inclusive of mining, processing, crushing, and site administration costs, and utilise production as a unit of measurement. This measure excludes non-cash inventory adjustments, deferred stripping, offsite and royalty costs.
- Underlying EBITDA is a non-IFRS measure and comprises net profit or loss after tax, adjusted to exclude income tax expense, finance costs, interest income, asset impairments, gain/loss on sale of investments, depreciation and amortisation and once-off transaction and integration costs. Underlying EBITDA includes IGO's share of TLEA net profit after tax.
- Free Cash Flow comprises Net Cash Flow from Operating Activities and Net Cash Flow from Investing Activities. Underlying adjustments exclude acquisition and integration costs, proceeds from investment sales, and payments for investments and mineral interests.
- Underlying NPAT comprises statutory NPAT adjusted for impairment of Forrestania and Cosmos assets, impairment of exploration expenditure, acquisition and integration credit and loss on sale of tenements
- IGO has a 49% interest in Tianqi Lithium Energy Australia Pty Ltd (TLEA) and therefore, as a non-controlling shareholder, recognises its share of Net Profit After Tax of TLEA in its consolidated financial statements. As such, IGO has provided additional information on the operating, financial and expansion activities at both Greenbushes and the Kwinana Refinery which reflects IGO's understanding of those operating, financial and expansion activities based on information provided to IGO by TLEA.

FY23 Sustainability Highlights

igo

Committed to a safe, sustainable and diverse business

Community

- ~\$800k in corporate giving contributions for FY23
- \$8.3M spend with Aboriginal owned and managed businesses

Diversity

 Continuing to cultivate a diverse workforce, with 27% female representation and 2% Aboriginal representation

Decarbonisation

 \$8.3M generated by our Decarbonisation Fund, which will fund carbon reduction initiatives and projects

Safety

 Prioritising actions to reduce harm to our people and reduce our TRIFR rate (16.0 at 30 June 2023)



FY23 Financial and Operational Summary



Record financial results supported by the strength of our lithium business

Record NPAT, Underlying EBITDA and Free Cash Flow

Record dividend received from TLEA of over \$1.1 billion

Strong operational performance from Greenbushes and Nova

Kwinana Train 1 ramp-up delayed but expected to improve

Impairment of WSA assets | Review of Cosmos Project underway

Exceptionally strong balance sheet, with net cash position of \$415M

Record dividends declared for FY23



FY23 Financial Results Summary



Record financial performance driven by outstanding contribution from Greenbushes

	Units	FY23	FY22	YoY	Greenbushes performance drove strong
Total Revenue	A\$M	1,024	903	▲13%	increase in Underlying EBITDA
Share of Net Profit of TLEA	A\$M	1,604	177	▲808%	\$1,987M
Underlying EBITDA ¹	A\$M	1,987	717	▲177%	D
Net Profit After Tax	A\$M	549	331	▲66%	Reported NPAT impacted by \$968M impairment \$549M
Underlying Net Profit After Tax ²	A\$M	1,528	404	▲278%	\$549M
Underlying Free Cash Flow ³	A\$M	1,098	312	▲252%	
Cash	A\$M	775	367	▲ 111%	Exceptional free cash generation has resulted in a very strong balance sheet position
Net Cash/(Debt)	A\$M	415	(533)	N/A	

^{1.} Underlying EBITDA is a non-IFRS measure (refer to Disclaimer page) and includes IGO's share of net profit from TLEA.

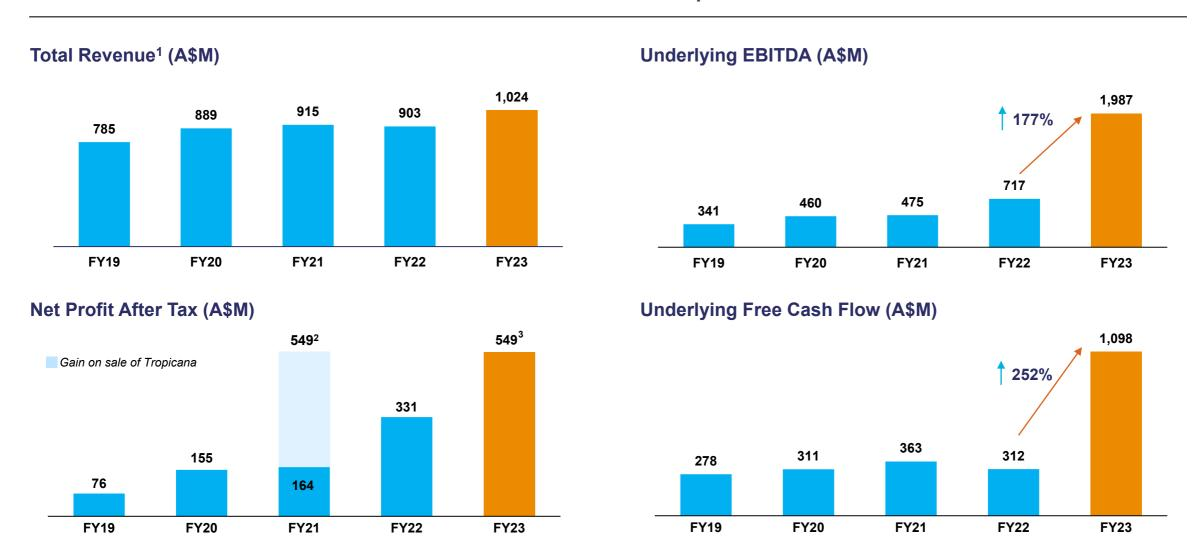
^{2.} Underlying NPAT comprises statutory NPAT adjusted for impairment of Forrestania and Cosmos assets of \$968M, impairment of exploration expenditure of \$12M, acquisition and integration credit of \$3M and loss on sale of tenements of \$2M.

^{3.} Free Cash Flow comprises Net Cash Flow from Operating Activities and Net Cash Flow from Investing Activities. Refer to Disclaimer page for "Underlying" adjustments.

Financial Results



IGO has established a track record of financial performance



^{1.} Total revenue excluding revenue from Greenbushes.

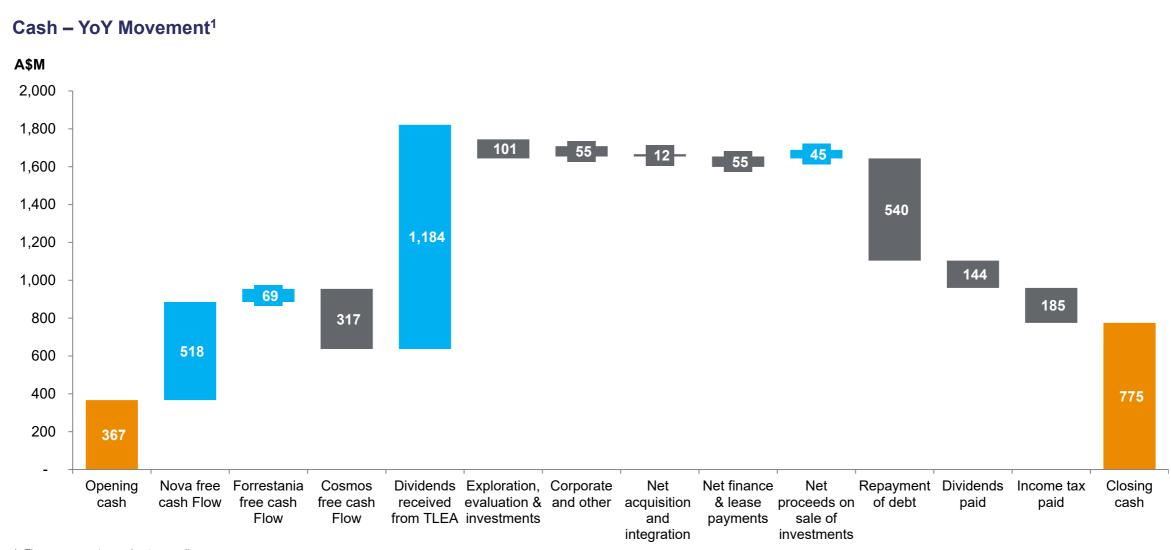
^{2.} Statutory NPAT of A\$549M includes gain on sale of the Tropicana Operation of A\$385M after tax. Profit after Tax excluding this gain was A\$164M.

^{3.} Statutory NPAT of A\$549M includes the impairment of A\$968M on the assets acquired in the Western Areas transaction.

FY23 Cash Flows



Exceptional dividends from TLEA drives strong cash build



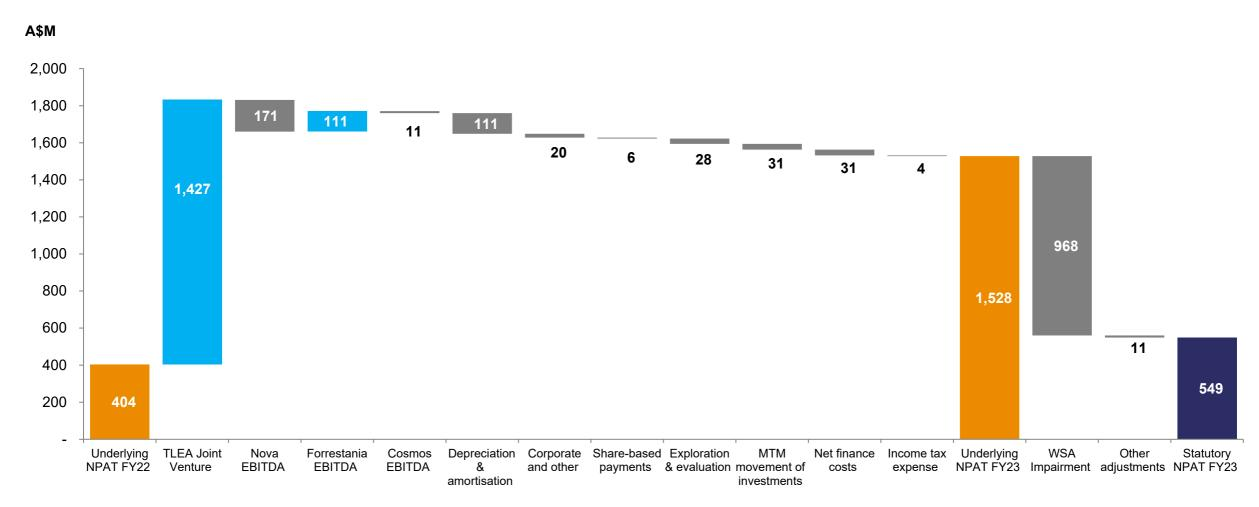
^{1.} Figures may not sum due to rounding

FY23 NPAT



Record NPAT result despite impact of impairment charge

Underlying NPAT – YoY Movement and bridge to statutory NPAT¹



^{1.} Figures may not sum due to rounding

Capital Management



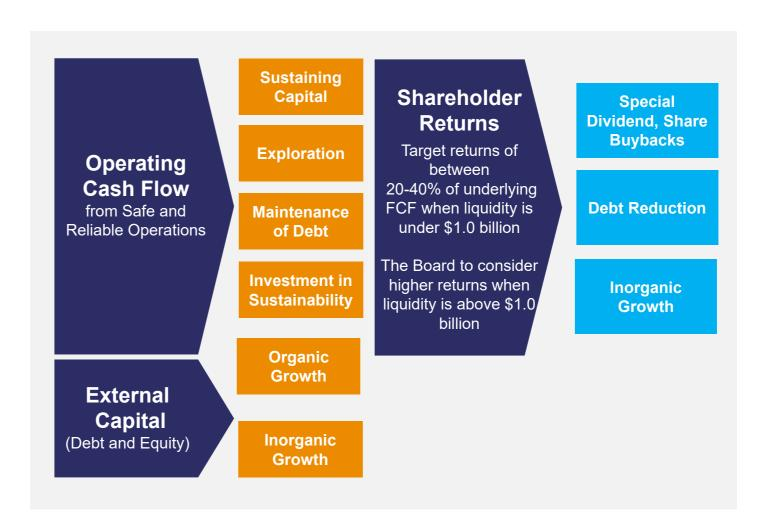
Updated policy reflects our growing business

Capital Management Policy

Seeks to balance reliable and consistent return of capital to shareholders with balance sheet strength & flexibility for growth

Shareholder Returns

- 20 40% of Underlying Free Cash Flow when liquidity is <\$1 billion
- Board to consider higher returns when liquidity >\$1 billion



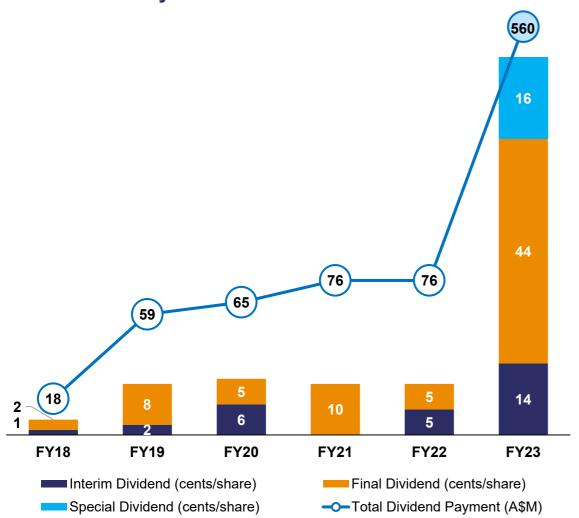
^{1.} IGO defines liquidity as available cash reserves plus the balance of undrawn debt facilities.

Shareholder Returns



Record dividend payments declared for FY23

Dividend history



Final FY23 Dividend 44c per share (fully franked)

Special FY23 Dividend 16c per share (fully franked)

Record dividend reflects exceptional cash flow generation over FY23

Total dividends declared with respect of FY23:

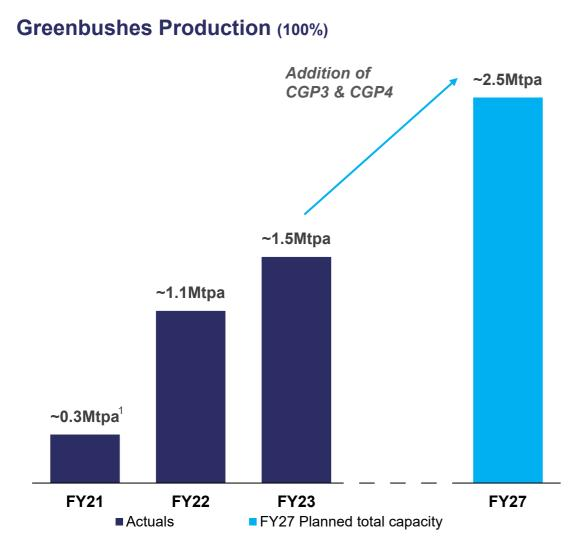
\$560M

Greenbushes





Outstanding FY23 result with record financial returns to shareholders



^{1.} Source: Tianqi Lithium Corporation Global Offering Prospectus (Competent Persons Report), dated 30 June 2022 IGO Limited | FY23 Results

FY23 Highlights

Spodumene production Cash Costs (production)

Underlying EBITDA (100% basis)

FY24 Strategic Priorities

- Progress construction of CGP3 and associated support infrastructure
- FID on CGP4
- Advance value optimisation projects and studies including implementing ore sorting technology, assessing satellite ore sources and assessing the significant underground mining opportunity

Kwinana Refinery





Train 1 performance delayed, but rectification works are progressing


Train 1

FY23 production of 1,884t of lithium hydroxide was below expectation due to operational challenges

Rectification works are being progressed, with production ramp-up expected to continue during FY24

Train 2

FEED underway with completion expected in early CY24, followed by FID



Nova & Forrestania Operations



Strong cash flow generation over FY23

FY23 Highlights

Group Nickel Production 34,846t

Group Nickel Cash Costs (payable)¹ \$5.63/lb

Underlying Free Cash Flow (Nova & Forrestania) \$587M

FY24 Strategic Priorities

- Ongoing optimisation programs to improve production and reduce costs
- Continue to unlock value through product blending opportunities
- Advancing sustainability programs towards targeted netzero emissions across all operations by 2035



Cash costs reported per pound of payable metal produced inclusive of royalties and net of by-product credits.
 IGO Limited | FY23 Results

Cosmos



Project development progressed | Project review underway

FY23 Highlights

Significant project development including:

- Completion of aerodrome
- ✓ Processing plant construction >85% complete
- ✓ Shaft and key shaft infrastructure >85% complete
- Paste fill plant completed and commissioned
- Underground chambers for materials handling infrastructure complete

Total FY23 capital expenditure incurred: \$338M

FY24 Strategic Priorities

 Complete independent project review to identify risks and opportunities and deliver optimum value



Exploration



Exploration work continues, aimed at unlocking new discoveries

FY24 Exploration budget of \$65M - \$75M

(Ni) Nickel

> Targeting magmatic and komatiitic nickel sulphide deposits

- Nova, Cosmos & Forrestania
- Fraser Range Project
- Kimberley Project
- Irindina Project

Copper

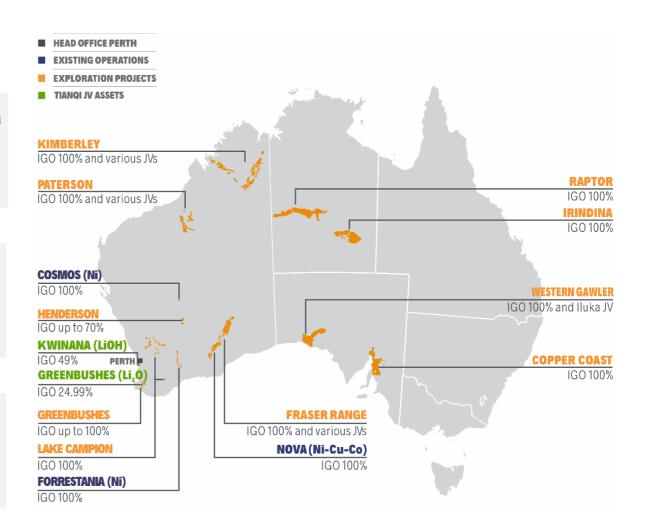
Targeting sediment hosted copper deposits

- Paterson Project
- Lake Mackay Project
- Copper Coast Project

Lithium

Targeting hard rock spodumene deposits

- Greenbushes Regional
- Forrestania Project



Concluding Remarks



Record financial results as IGO continues to pursue its clean energy strategy

Outstanding financial results in FY23 with record NPAT, underlying EBITDA and free cash generation Greenbushes continues to perform strongly, with a significant growth pathway ahead Kwinana Train 1 ramp up expected to improve over FY24; Train 2 FID contingent on FEED completion We are committed to unlocking value at our Cosmos Project, with a project review underway Record fully franked final dividend of 44c per share plus 16c special dividend Prioritising project delivery, value optimisation across the portfolio and organic growth



Making a Difference

We believe in a world where people power makes amazing things happen.

Where technology opens up new horizons and clean energy makes the planet a better place for generations to come. Our people are bold, passionate, fearless and fun – we are a smarter, kinder and more innovative company.

Our work is making fundamental changes to the way communities all over the world grow, prosper and stay sustainable. Our teams are finding and producing the products that will make energy storage mobile, efficient and effective enough to make long-term improvements to the lifestyle of hundreds of millions of people across the globe.

How? Developments in battery storage technology are enabling the full potential of renewable energy to be realised, by allowing energy produced from the sun, wind and other sources to be stored and used when and where it's needed. This technology will impact future generations in ways we cannot yet imagine, improving people's quality of life and changing the way we live.

We believe in a green energy future and by delivering the products needed for tomorrow's battery systems, we are making it happen.

We are the IGO Difference.

Appendix: FY24 Guidance

igo

Lithium Business

		FY24 Guidance
Greenbushes Lithium Mine		
Spodumene Production (100%)	kt	1,400 — 1,500
Cash Costs (Production) ¹	A\$/t	280 – 330
Capex (Development, sustaining, improvement & deferred waste)	A\$M	850 – 950
Kwinana Lithium Hydroxide Refinery		
Lithium Hydroxide Production (100%)	kt	Not provided
Capex (Sustaining & Improvement)	A\$M	35 – 45

^{1.} Cash Costs (production) include mining, processing, crushing and site administration and utilises production as the unit of measurement (as opposed to sales). For clarity, non-cash inventory adjustments, deferred stripping, offsite and royalty costs are excluded.

Appendix: FY24 Guidance



Nickel Business

	Nickel Production (t)	Copper Production (t)	Cobalt Production (t)	Cash Costs (A\$/Ib Ni)	Capex (A\$M)				
Nova	21,500 – 23,500	8,500 — 10,000	700 – 800	3.40 – 3.90	14 – 18				
Forrestania	7,500 – 9,000	N/A	N/A ¹	9.50 – 10.50	16 – 22				
Cosmos	Cosmos guidance is expected to be provided following completion of the project review in December 2023.								
Total	29,000 – 32,500	8,500 — 10,000	700 – 800	5.00 - 5.75	30 – 40				

^{1.} While production guidance is not provided for Forrestania, under the Nova-Forrestania blending agreement, cobalt contained in the Forrestania nickel concentrate is now recognised as a payable metal upon sale of nickel concentrate from Forrestania.



Making a Difference

We believe in a world where people power makes amazing things happen.

Where technology opens up new horizons and clean energy makes the planet a better place for generations to come. Our people are bold, passionate, fearless and fun – we are a smarter, kinder and more innovative company.

Our work is making fundamental changes to the way communities all over the world grow, prosper and stay sustainable. Our teams are finding and producing the products that will make energy storage mobile, efficient and effective enough to make long-term improvements to the lifestyle of hundreds of millions of people across the globe.

How? Developments in battery storage technology are enabling the full potential of renewable energy to be realised, by allowing energy produced from the sun, wind and other sources to be stored and used when and where it's needed. This technology will impact future generations in ways we cannot yet imagine, improving people's quality of life and changing the way we live.

We believe in a green energy future and by delivering the products needed for tomorrow's battery systems, we are making it happen.

We are the IGO Difference.