



### ANGLOGOLDASHANTI



**APRIL 2015** 

# AngloGold Ashanti Ltd Disclaimer

Certain statements contained in this document, other than statements of historical fact, including, without limitation, those concerning the economic outlook for the gold mining industry, expectations regarding gold prices, production, cash costs, all-in sustaining costs, all-in costs, cost savings and other operating results, return on equity, productivity improvements, growth prospects and outlook of AngloGold Ashanti's operations, individually or in the aggregate, including the achievement of project milestones, commencement and completion of commercial operations of certain of AngloGold Ashanti's exploration and production projects and the completion of acquisitions and dispositions, AngloGold Ashanti's liquidity and capital resources and capital expenditures and the outcome and consequence of any potential or pending litigation or regulatory proceedings or environmental health and safety issues, are forwardlooking statements regarding AngloGold Ashanti's operations, economic performance and financial condition. These forward-looking statements or forecasts involve known and unknown risks, uncertainties and other factors that may cause AngloGold Ashanti's actual results, performance or achievements to differ materially from the anticipated results, performance or achievements expressed or implied in these forward-looking statements. Although AngloGold Ashanti believes that the expectations reflected in such forwardlooking statements and forecasts are reasonable, no assurance can be given that such expectations will prove to have been correct. Accordingly, results could differ materially from those set out in the forward-looking statements as a result of, among other factors, changes in economic, social and political and market conditions, the success of business and operating initiatives, changes in the regulatory environment and other government actions, including environmental approvals, fluctuations in gold prices and exchange rates, the outcome of pending or future litigation proceedings, and business and operational risk management. For a discussion of such risk factors, refer to AngloGold Ashanti's annual report on Form 20-F for the year ended 31 December 2013, which was filed with the United States Securities and Exchange Commission ("SEC") on 14 April 2014. These factors are not necessarily all of the important factors that could cause AngloGold Ashanti's actual results to differ materially from those expressed in any forward-looking statements. Other unknown or unpredictable factors could also have material adverse effects on future results. Consequently, readers are cautioned not to place undue reliance on forward-looking statements. AngloGold Ashanti undertakes no obligation to update publicly or release any revisions to these forward-looking statements to reflect events or circumstances after the date hereof or to reflect the occurrence of unanticipated events, except to the extent required by applicable law. All subsequent written or oral forwardlooking statements attributable to AngloGold Ashanti or any person acting on its behalf are gualified by the cautionary statements herein.

This communication may contain certain "Non-GAAP" financial measures. AngloGold Ashanti utilises certain Non-GAAP performance measures and ratios in managing its business. Non-GAAP financial measures should be viewed in addition to, and not as an alternative for, the reported operating results or cash flow from operations or any other measures of performance prepared in accordance with IFRS. In addition, the presentation of these measures may not be comparable to similarly titled measures other companies may use. AngloGold Ashanti posts information that is important to investors on the main page of its website at <u>www.anglogoldashanti.com</u> and under the "Investors" tab on the main page. This information is updated regularly. Investors should visit this website to obtain important information about AngloGold Ashanti.

## Independence Group NL Cautionary Notes and Disclaimer

This presentation has been prepared by Independence Group NL ("IGO") (ABN 46 092 786 304). It should not be considered as an offer or invitation to subscribe for or purchase any securities in IGO or as an inducement to make an offer or invitation with respect to those securities in any jurisdiction.

This presentation contains general summary information about IGO. The information, opinions or conclusions expressed in the course of this presentation should be read in conjunction with IGO's other periodic and continuous disclosure announcements lodged with the Australian Stock Exchange (ASX), which are available on the IGO website. No representation or warranty, express or implied, is made in relation to the fairness, accuracy or completeness of the information, opinions and conclusions expressed in this presentation.

This presentation includes forward looking information regarding future events, conditions, circumstances and the future financial performance of IGO. Often, but not always, forward looking statements can be identified by the use of forward looking words such as "may", "will", "expect", "intend", "plan", "estimate", "anticipate", "continue" and "guidance", or other similar words and may include statements regarding plans, strategies and objectives of management, anticipated production or construction commencement dates and expected costs or production outputs. Such forecasts, projections and information are not a guarantee of future performance and involve unknown risks and uncertainties, many of which are beyond IGO's control, which may cause actual results and developments to differ materially from those expressed or implied. Further details of these risks are set out below. All references to future production and production guidance made in relation to IGO are subject to the completion of all necessary feasibility studies, permit applications and approvals, construction, financing arrangements and access to the necessary infrastructure. Where such a reference is made, it should be read subject to this paragraph and in conjunction with further information about the Mineral Resources and Ore Reserves, as well as any Competent Persons' Statements included in periodic and continuous disclosure announcements lodged with the ASX. Forward looking statements in this presentation only apply at the date of issue. Subject to any continuing obligations under applicable law or any relevant stock exchange listing rules, in providing this information IGO does not undertake any obligation to publically update or revise any of the forward looking statements or to advise of any change in events, conditions or circumstances on which any such statement is based.

There are a number of risks specific to IGO and of a general nature which may affect the future operating and financial performance of IGO and the value of an investment in IGO including and not limited to economic conditions, stock market fluctuations, commodity demand and price movements, access to infrastructure, timing of environmental approvals, regulatory risks, operational risks, reliance on key personnel, reserve and resource estimations, native title and title risks, foreign currency fluctuations and mining development, construction and commissioning risk. The production guidance in this presentation is subject to risks specific to IGO and of a general nature which may affect the future operating and financial performance of IGO.

Any references to Mineral Resource and Ore Reserve estimates should be read in conjunction with IGO's 2014 Mineral Resource and Ore Reserve announcement dated 28 August 2014 (excluding Stockman Ore Reserves) and Stockman Optimisation Study announcement dated 28 November 2014 (updated Stockman Ore Reserves), and Iodged with the ASX, which are available on the IGO website.

All currency amounts in Australian Dollars (AUD) unless otherwise noted.

Cash Costs are in AUD and reported inclusive of royalties and after by-product credits on per unit of payable metal basis.

IGO reports All-in Sustaining Costs (AISC) per ounce of gold in AUD for its 30% interest in the Tropicana Gold Mine using the World Gold Council guidelines for AISC. The World Gold Council guidelines publication was released via press release on 27th June 2013 and is available from the World Gold Council's website.

### Tropicana Gold Mine – key facts

**Location:** 330 km ENE of Kalgoorlie in Western Australia

**Ownership:** AngloGold Ashanti Australia Ltd (70% and manager), Independence Group NL (30%)

Production CY 2014 (100%): 510,967 oz at total cash cost of US\$545/oz and AISC of US\$752 (*AGA costs*)

**Production March Q 2015:** 122,950 oz at a total cash cost of A\$530/oz and AISC of A\$795/oz (*IGO costs only, due to timing of reporting*)

Production outlook CY2015: 470,000 - 500,000 oz

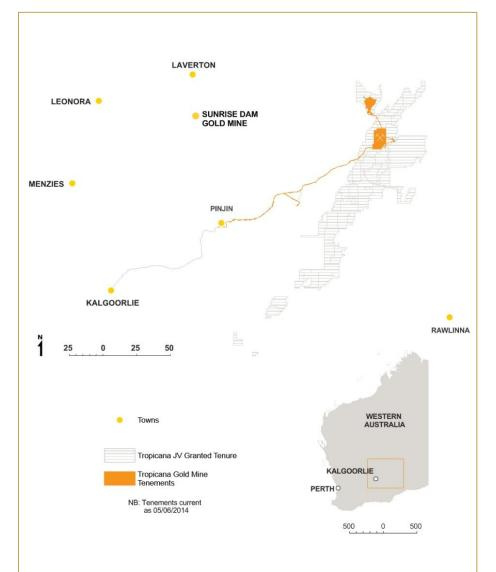
Mining: Conventional open cut

Processing: Crushing, HPGR, milling, CIL

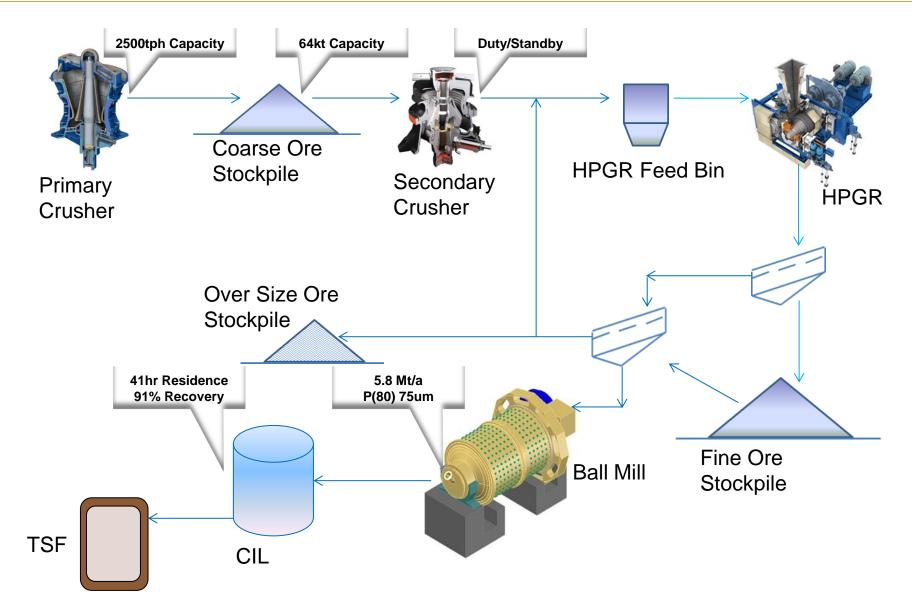
Ore Reserve\* (as at December 31, 2014): 3.20 Moz

Mineral Resources\* (as at December 31, 2014): 7.19Moz

\* Please see Mineral Reserves and Ore Resources 2013 Report at <u>www.anglogoldashanti.com</u> for relevant competent persons report and JORC detail.



### **Processing flowsheet**



# Mining

#### **Macmahon Mining Contract**

- ► Load and haul
- Drill and blast
- Grade control (Wallis Drilling)
- Crusher feed

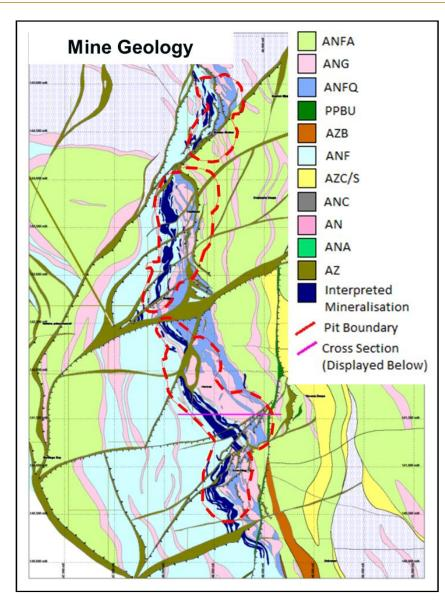
- Short term planning
- MineStar FMS operation
- Bulk and selective mining
- Bulk TSF lifts
- Carey Mining (indigenous labour/equipment)

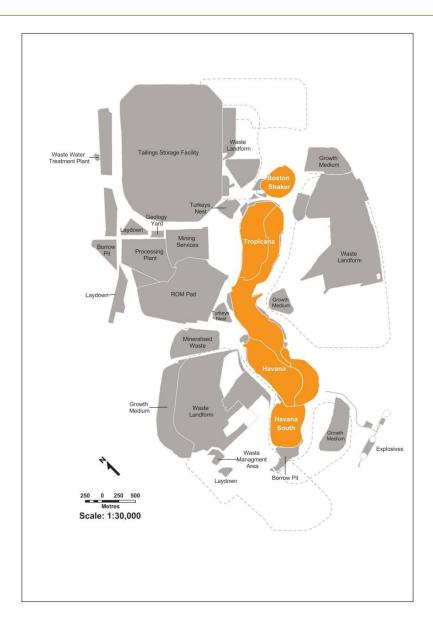
#### Form of Contract

- Alliance structure working together to maximise productivity
- Schedule of rates with annual re-price based on open-book cost model

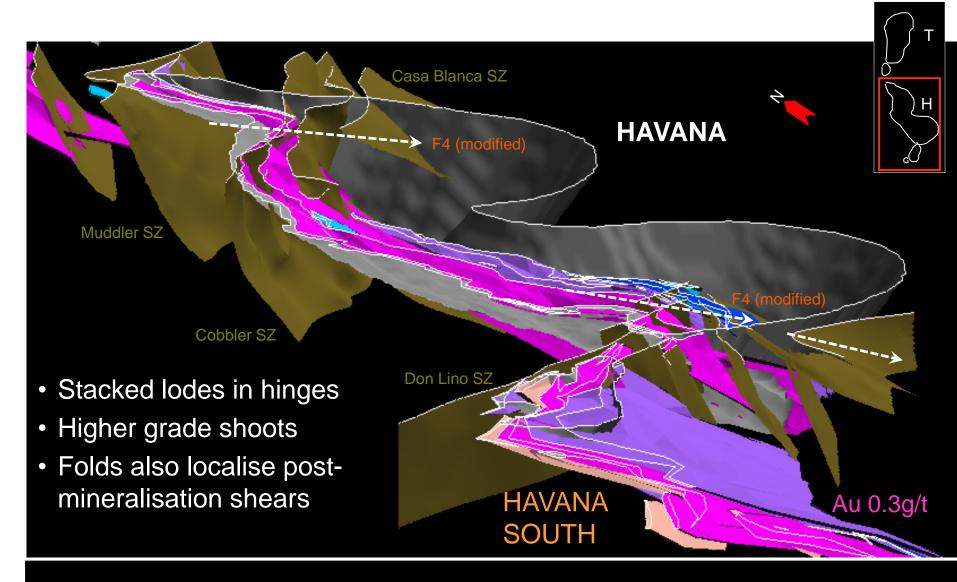


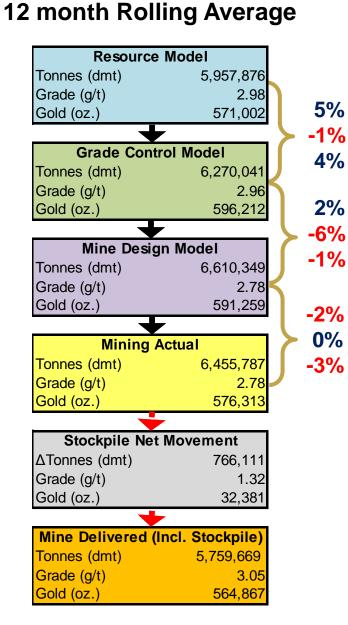
# Mine geology



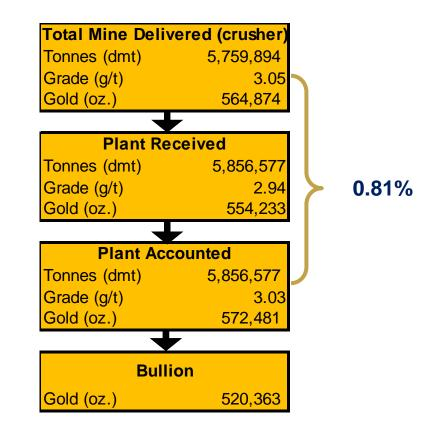


# Fold Closure-Influenced Shoot Geometries

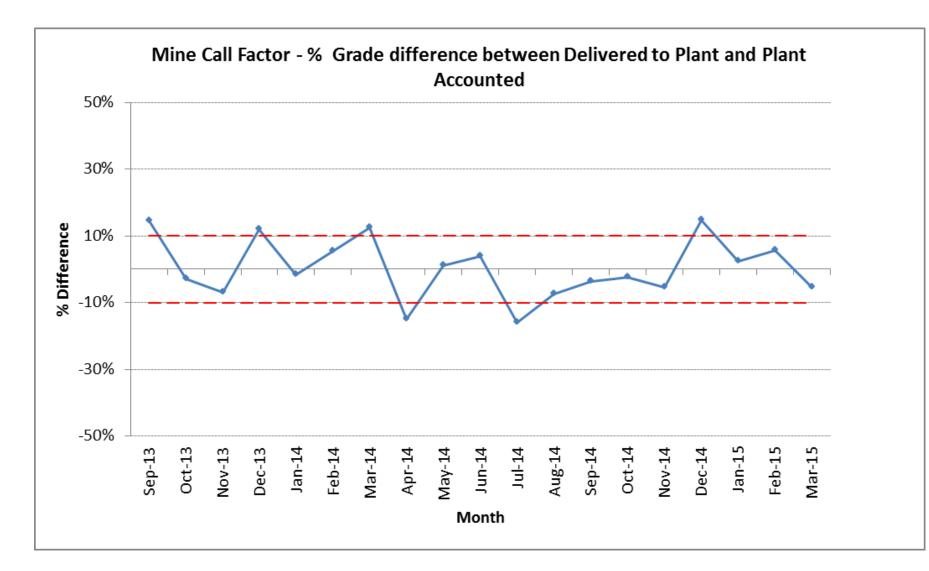




#### **Mine Call Factor**

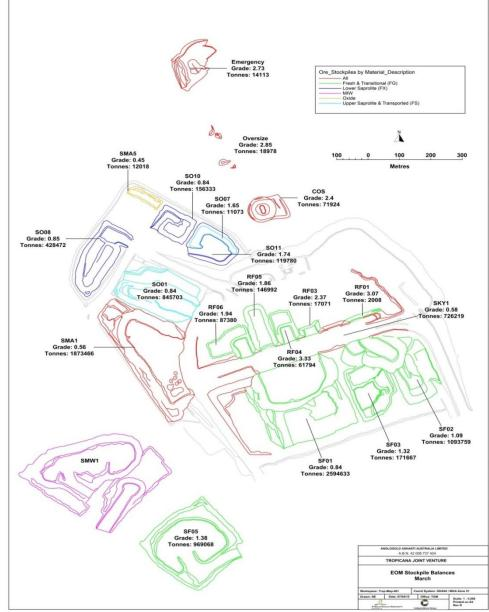


## Reconciliation



MCF: Mine delivered 3.03g/t vs plant accounted 3.05g/t (Feb 2014 to Feb 2015)

## **Stockpiles**

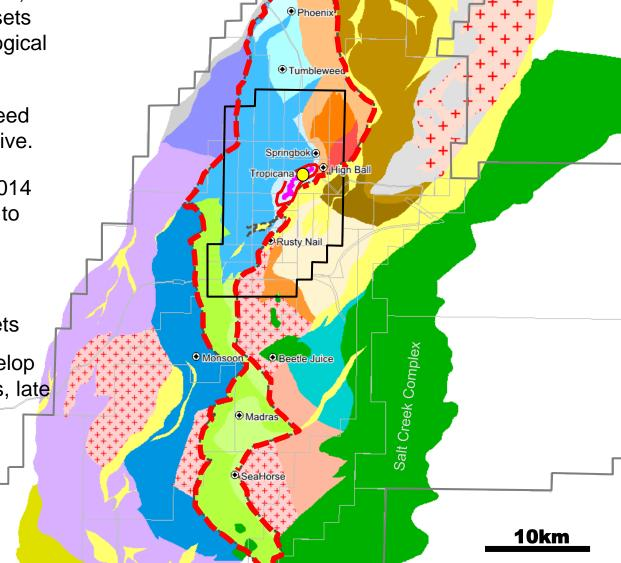


ROM Stockpile Balances (as of end March 2015)					
Stockpile Name	Wet Tonnes	Moisture %	Dry Tonnes	Grade (g/t)	Ounces
RF01	2,107	4.70	2,008	3.07	198
RF02	- 0	2.00	- 0	-	0
RF03	17,419	2.00	17,071	2.37	1,302
RF04	63,056	2.00	61,794	3.33	6,610
RF05	148,941	1.31	146,992	1.86	8,805
RF06	89,163	2.00	87,380	1.94	5,440
SUR1	-	-	-	-	-
TOTAL	320,686	1.69	315,245	2.21	22,354
Consolidated (as of end March 2015) Stockpile Balances					
Cutoff	Wet Tonnes	Moisture %	Dry Tonnes	Grade (g/t)	Ounces
0.6 – 1.2 g/t	5,253,812	2.57	5,118,899	0.89	147,032
> 1.2 g/t	1,619,736	1.90	1,588,920	1.57	80,086
Total	6,873,548	2.41	6,707,819	1.05	227,119

# **Tropicana** exploration

- Advances in geological understanding from geophysical, geochemical and drilling datasets combine to highlight key geological domains.
- Madras (south) and Tumbleweed (north) domains very prospective.
- Drilling outside TGM MLs in 2014 focussed within core domains to progress key targets.
- TGM MLs:
  - Drill testing of select targets
  - 3D seismic survey to develop understanding geometries, late faults to target shoot extensions & new shoots.

**Core Domains** 

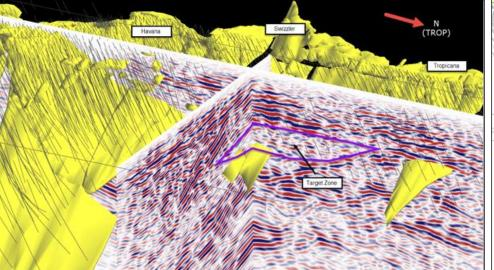


Apocalypse

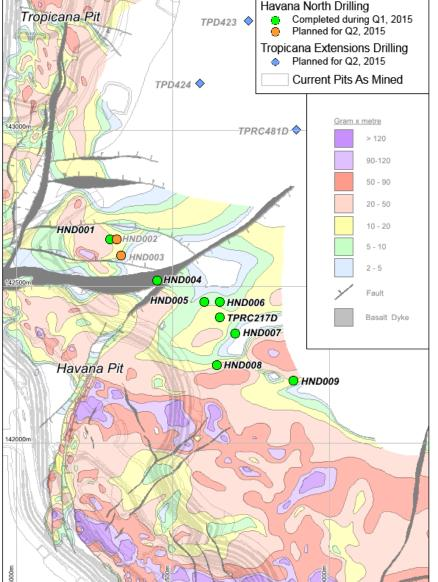
# Tropicana JV - Mine exploration

Exploration focussed on identifying supplementary high-value gold resources.

- Havana North programme well advanced with 1,194 m RC and 2,238 m DDH drilled in Q1.
- Tropicana Extensions programme will commence in early Q2.
- 3D Seismic data interpretation informing 2015 Resource Expansion drill targeting and schedule.

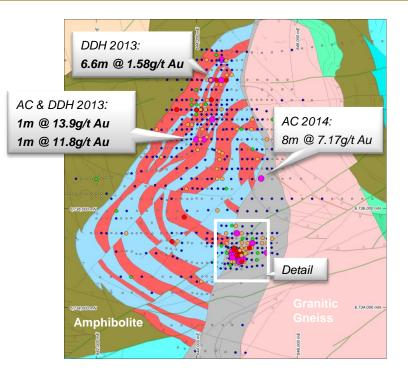


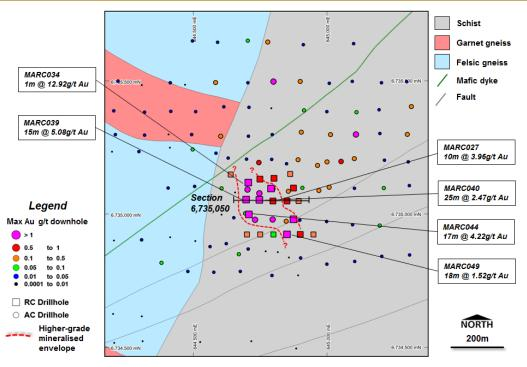
Seismic cube with a purple line indicating seismic target zone. 0.3 g/t Au wireframe in yellow and existing drill holes in grey.



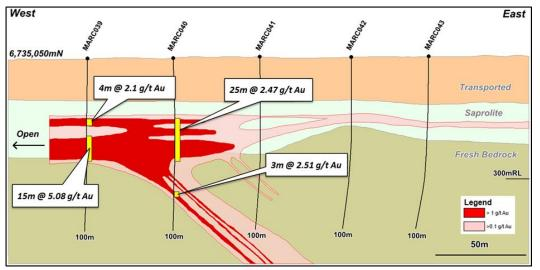
Havana North Drill Programme

# Tropicana JV – Madras Prospect

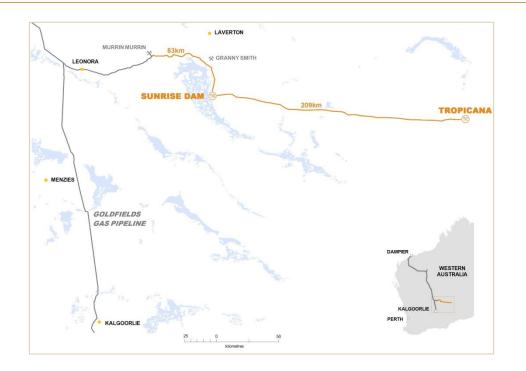




- Located 25 km south of TGM
- RC drilling in Q1 returned further significant supergene oxide and bedrock gold intercepts
- Lies within prospective corridor extending between TGM & Madras
- Follow-up RC drilling in progress



### Gas pipeline project





- Agreements signed in July 2014 with APA Group to transport natural gas to Tropicana via 292 km pipeline
- Improved domestic gas supply and pricing = window of opportunity
- Gas removes exposure to diesel price volatility, reduces unit costs and ensures continuity of supply
- Construction underway and first gas to be delivered to Tropicana in January 2016



ANGLOGOLDASHANTI



Independence Group