

DISCLAIMER



Certain oral and written statements contained or incorporated by reference in this presentation, including information as to the future financial or operating performance of the Company and its projects, constitute forward-looking statements. All statements, other than statements of historical fact, are forward-looking statements. The words "believe", "expect", "anticipate", "contemplate", "target", "plan", "intend", "continue", "budget", "estimate", "may", "will", "schedule" and similar expressions identify forward-looking statements.

Forward-looking statements include, among other things, statements regarding targets, estimates and assumptions in respect of nickel, gold or other metal production and prices, operating costs and results, capital expenditures, mineral reserves and mineral resources and anticipated grades and recovery rates. Forward-looking statements are necessarily based upon a number of estimates and assumptions related to future business, economic, market, political, social and other conditions that, while considered reasonable by the Company, are inherently subject to significant uncertainties and contingencies. Many known and unknown factors could cause actual events or results to differ materially from estimated or anticipated events or results reflected in such forward-looking statements. Such factors include, but are not limited to: competition; mineral prices; ability to meet additional funding requirements; exploration, development and operating risks; uninsurable risks; uncertainties inherent in ore reserve and resource estimates; dependence on third party smelting facilities; environmental regulation and liability; currency risks; effects of inflation on results of operations; factors relating to title to properties; native title and aboriginal heritage issues; dependence on key personnel; and share price volatility and also include unanticipated and unusual events, many of which are beyond the Company's ability to control or predict.

The Company disclaims any intent or obligation to update any forward-looking statements, whether as a result of new information, future events or results or otherwise. All forward-looking statements made in this presentation are qualified by the foregoing cautionary statements. Investors are cautioned that forward-looking statements are not guarantees of future performance and, accordingly, not to put undue reliance on such statements.

Independence Group NL

ABN 46 092 786 304

FINANCIAL SUMMARY



Independence Group

Capital Structure: ASX 200 Code: IGO 233.3M shares

Financials: Market Cap. (1/8/13): A\$769.9M

Cash (at 30/6/13): A\$ 27.2M

Debt (at 30/6/13): (A\$20.0M)

Undrawn Corporate Loan (at 30/6/13): A\$120.0M

FY2013

NPAT (unaudited): A\$ 18.9M

Underlying EBITDA (unaudited): A\$ 51.7M

Substantial

Shareholders: JCP Investment Partners: 11.0%

(As at 28 June 2013) FMR LLC: 7.6%

Paradice Investment Management: 5.2%

BT Investment Management: 5.1%

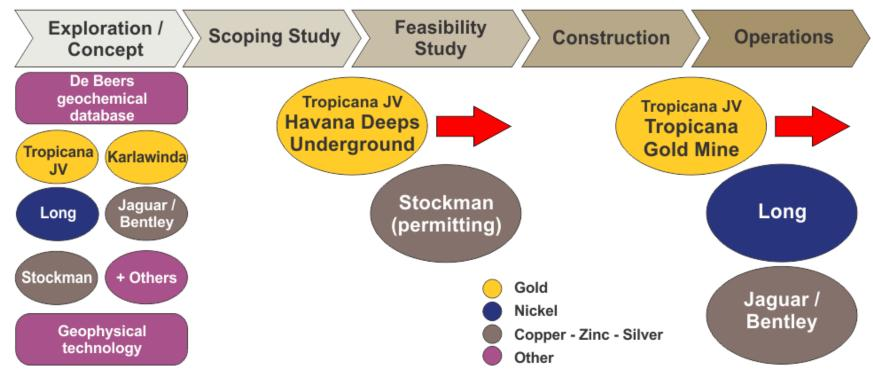
Dividends: Interim dividend (28 Mar 2013) 1c

Total Dividends Paid to Date A\$ 89.0M

IGO ASSET PIPELINE



 Combination of low cost cash flows from current operating mines with significant long-life development projects and highly prospective exploration portfolio



 Highly complementary management and technical capabilities, with proven successful track records of exploration, project management and operations



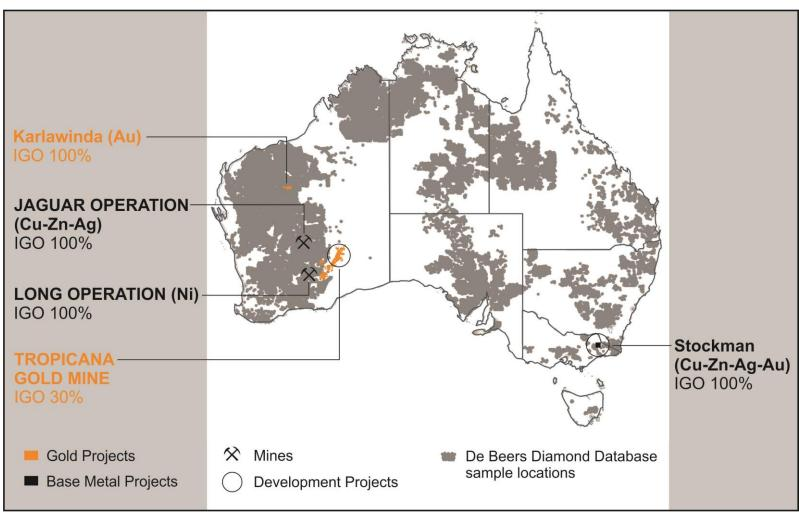
PROTECTION AGAINST UNCERTAINTY

- Loan Facilities A\$170M
- A\$130M Revolving Corporate Loan
 - Available on an "as needs" basis
 - Drawn A\$10M to 30 June 2013
 - Expires 31 Dec 2015
- A\$20M Asset Finance
 - Replacement of an existing A\$15M asset finance agreement
- A\$20M Contingent Instrument Facility
 - To free up liquidity in relation to cash backed bonds
- Zero Cost Gold Collars
- ~ 45% of IGO's expected Gold Production in Calendar 2014
 - 5,500 ounces per month
 - Flat A\$1,300 per ounce floor, Average A\$1,766 per ounce ceiling



IGO MAJOR PROJECTS





DEVELOPMENT





IGO 30%, AGA 70%, MANAGER

NEW AUSTRALIAN GOLD PROVINCE UNDER SAND DUNES

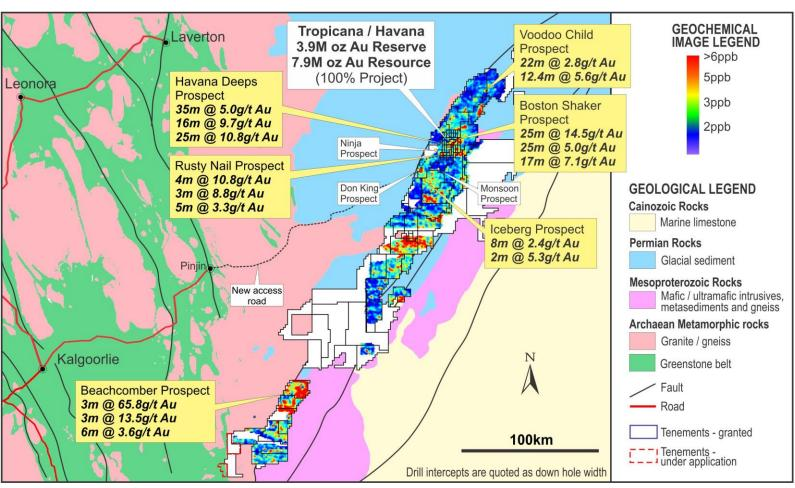






IGO 30%, AGA (MANAGER) 70%

Independence Group



References: IGO & AGA 4/12/2012 ASX Releases for Tropicana Gold Project Mineral Resource Estimate IGO & AGA 27/7/2011 ASX Releases for Tropicana Ore Reserve Estimate







Independence Group

IGO 30%, AGA (MANAGER) 70%

PROJECT COMMISSIONING UNDERWAY

- Project 93% complete at 30th June 2013
- First gold expected September Qtr 2013
- CAPEX estimate unchanged IGO share A\$246M A\$254M
- IGO spend A\$214M Estimate A\$35M remaining
- ➤ IGO attributable production years 1-3: 141-147,000 oz Au pa
- Cash costs unchanged years 1-3: A\$590-630/oz Au
- Recent gold price (1/8/2013): A\$1,476/oz
- Resources IGO 30% Share: 2.4M oz Au#
- Reserves IGO 30% Share: 1.2M oz Au*
- Combined land position of 12,400sq km

References: # IGO & AGA 4/12/2012 for ASX Releases for Tropicana Gold Project Mineral Resource Estimate

* IGO & AGA 27/7/2011 ASX Releases for Tropicana Ore Reserve Estimate



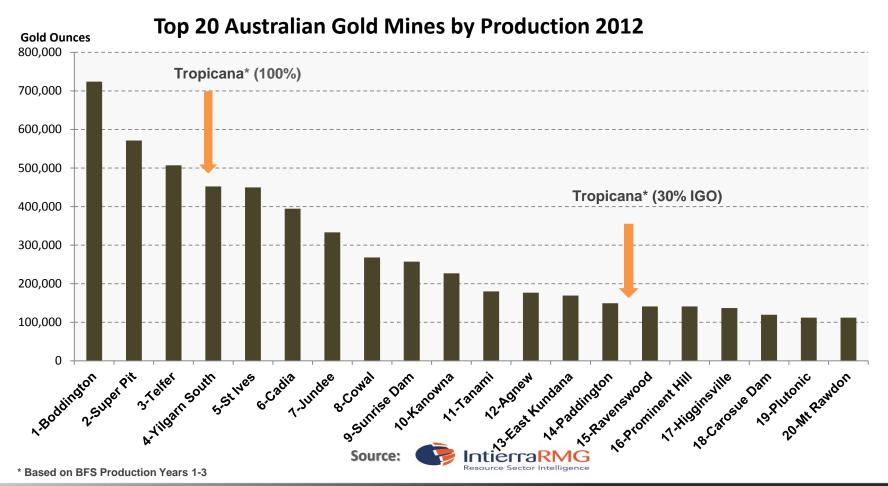
CASA approved Aerodrome 1.5 hour flight time from Perth





Independence Group

2012 DOMESTIC GOLD PRODUCTION COMPARISON





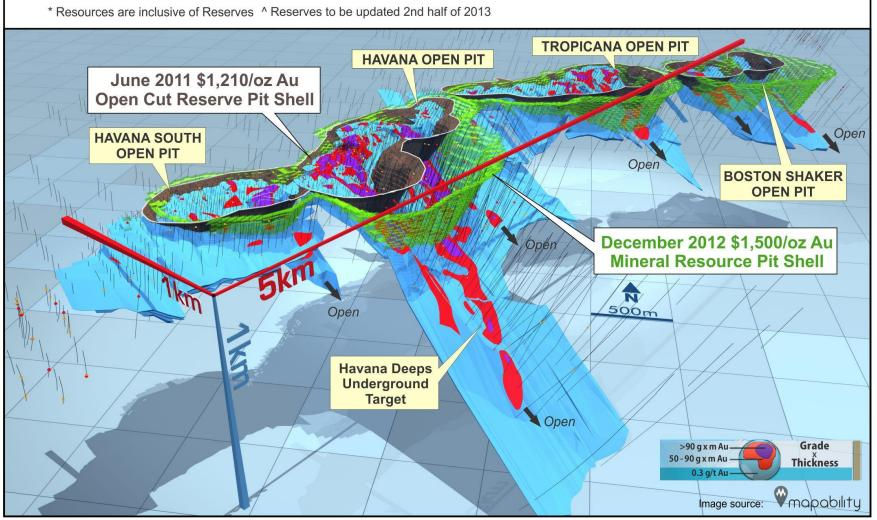


UPSIDE STUDIES & POTENTIAL

Independence Group

100% Project - December 2012 Mineral Resource*: 118.0Mt @ 2.1g/t Au - 7.89Moz (A\$1,500/oz)

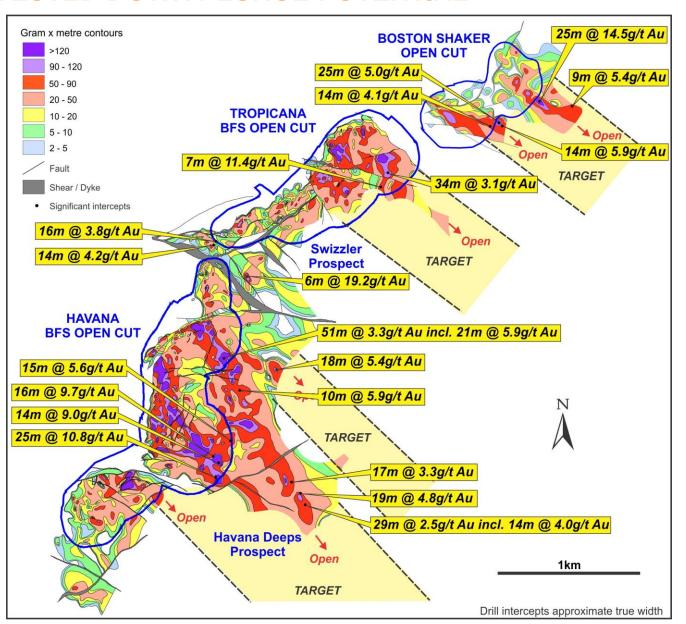
June 2011 Open Pit Reserve^: 56.4Mt @ 2.2g/t Au - 3.91Moz (A\$1,210/oz)







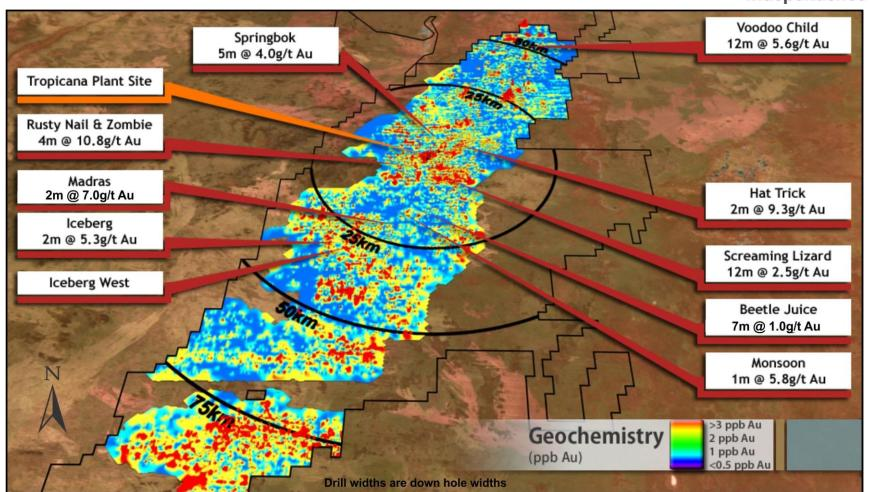
UNTESTED DOWN PLUNGE POTENTIAL







SIGNIFICANT REGIONAL POTENTIAL



- > Tenement Area 12,400 km²
- Geochem Coverage over 7,000 km²
- Geochem Based Prospects ~ 60

- Of the 60 Geochem Prospects ~ 32 have been drilled with RC or DD
- Of the 32 Prospects drilled ~14 have drill intercepts > 5g/t Au





> FLY THROUGH

Independence Group





Tropicana Gold Mine





- FY 2013 Record[^] Production 11,180t Ni t
- IGO produced over 95,000t Ni since acquisition
- Consistent low cost production
- Year on Year 9% reduction in payable cash costs (A\$/lb Ni)
- Exploration success continues to add to mining inventory

LONG NICKEL OPERATION	FY2013 GUIDANCE	FY2013 ACTUAL	FY2014 GUIDANCE
Production (Ni Tonnes)	9,200 – 9,600	11,180	9,000 – 10,000
*Payable Cash Costs (A\$/lb Ni)	\$4.80 - \$5.00	\$4.34	\$4.30 - \$4.70
Ore Tonnes	260,000 - 280,000	291,196	230,000 - 270,000

^{*} Cash Costs are reported based on Payable Metal Including Royalties

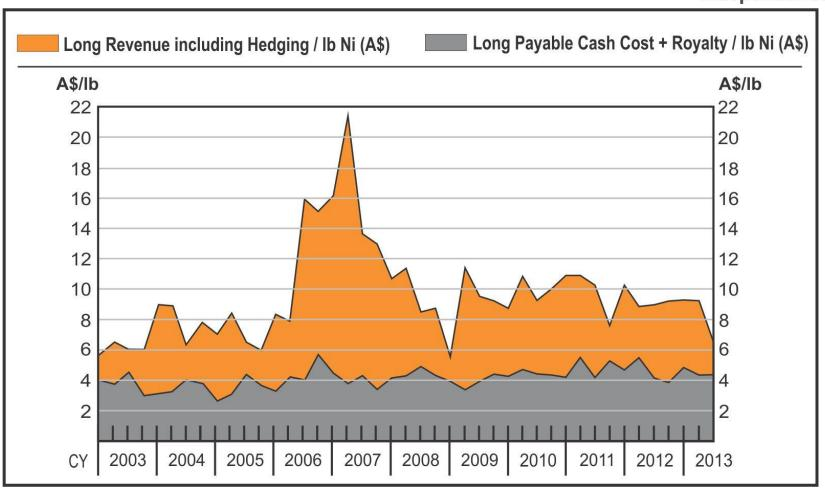
Hedging: FY2014 1,000 tonnes @ A\$8.57/lb Ni

[^]Record during the ten years of IGO ownership



OVER 10 YEARS OF LOW COST NICKEL PRODUCTION

Independence Group



LOM PRODUCTION AVERAGE


Cash Cost + Royalties A\$4.14/lb Ni

Realised Price A\$9.92/lb Ni



Independence Group

INNOVATIVE RESEARCH AND DEVELOPMENT



Nickel sulphides are very conductive and can be detected using electromagnetic geophysicial technology.



High powered TEM transmitter

exclusive to IGO

- 10 x more powerful than conventional systems.
- Doubles search radius detection up to 200m.
- Cleaner data.
- More accurate targeting.

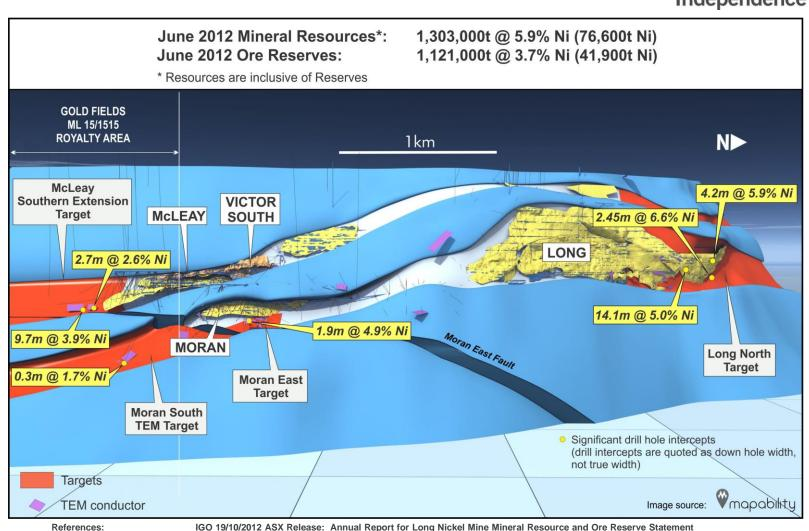


Down hole TEM probe

- 200m search radius.
- 3D visualisation of massive NiS targets.

Independence Group

DEPOSITS & TARGETS LONGITUDINAL PROJECTION



JAGUAR OPERATION (IGO 100%)



OPERATIONAL IMPROVEMENTS CONTINUE

- Record production in June Qtr 2013
- Year on Year 15% reduction in payable cash costs (A\$Zn/lb)
- On the path to consistent and lower cost production

ZINC-COPPER-SILVER OPERATION	FY2013 GUIDANCE	FY2013 ACTUAL	FY2014 GUIDANCE
Production (Zn Tonnes)	27,000 - 28,000	33,809	43,000 - 45,000
Production (Cu Tonnes)	5,000 - 6,000	4,992	5,000 - 6,000
Production (Ag ozs)	700,000 - 800,000	1,376,804	900,000 - 1,100,000
*Cash Costs (A\$/lb Zn)	\$0.40 - \$0.60	\$0.49	\$0.40 - \$0.60

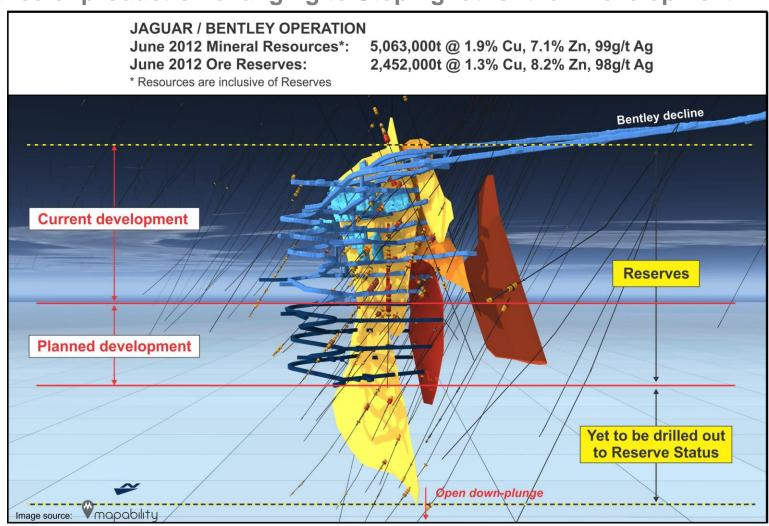
^{*} Cash costs are reported based on payable metal including royalties

Hedging: All future production currently unhedged

JAGUAR & BENTLEY (IGO 100%)

BENTLEY DEPOSIT

- **Independence Group**
- New mining plan achieving more consistent production
- Balance of production changing to Stoping rather than Development



JAGUAR & BENTLEY (IGO 100%)

BENTLEY DEPOSIT



Discovered – 2008 Development – 2011 First Stoping – Sept Qtr 2012



Bentley - Mineral Resource	Total Tonnes	Cu %	Zn %	Ag g/t	Au g/t
Total Resource	2,914,000	1.9	10.2	134	0.7
Bentley - Contained Metal		Cu t	Zn t	Ag Moz	Au oz
Total Resource		55,600	298,600	12.6	68,000

Reference: IGO ASX Release 19/10/2012 for Annual Report: Jaguar/Bentley Operation Mineral Resource and Ore Reserve Statement

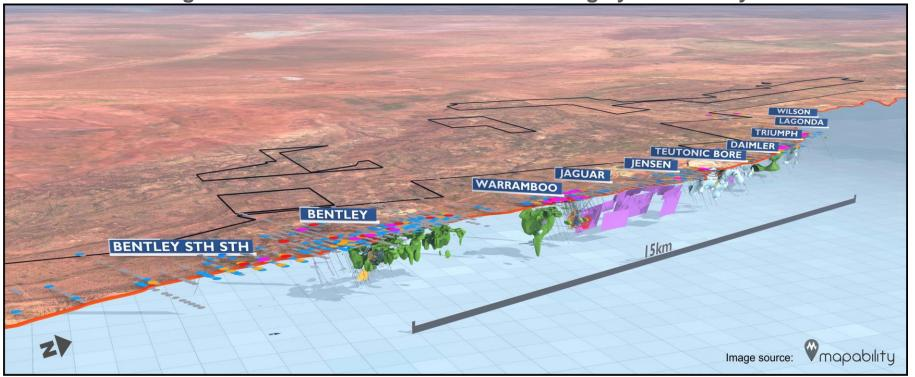
- Bentley LOM indicates a positive reconciliation against Mineral Resource
- +27% ore tonnes, +11% Zn metal, +22% Cu metal, +23% Ag metal (at 30 June 2013)

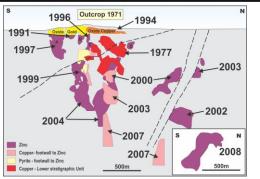
JAGUAR & BENTLEY (IGO 100%)



- Under-explored 50km long prospective Cu-Zn-Ag VMS corridor.
- **Independence Group**

- > High Prospectivity around existing 3 mines.
- Ten Cu-Zn-Ag alteration anomalies under cover being systematically tested.





Golden Grove Gossan Hill: discovery history

Bentley Deposit Scale Comparison

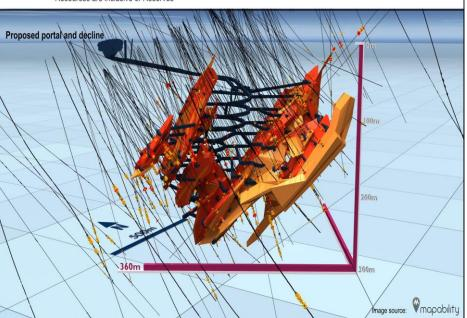
STOCKMAN PROJECT (IGO 100%)



Currawong Deposit

June 2012 Mineral Resources: 10,329,000t @ 2.0% Cu, 4.0% Zn, 40g/t Ag, 1.1g/t Au
January 2013 Ore Reserves: 7,333,000t @ 2.2% Cu, 4.1% Zn, 40g/t Ag, 1.2g/t Au

* Resources are inclusive of Reserves



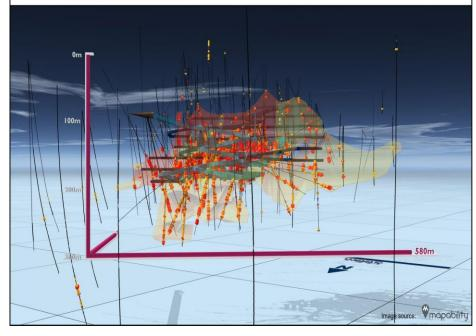
Wilga Deposit

Independence Group

June 2012 Mineral Resources: January 2013 Ore Reserves:

3,657,000t @ 2.3% Cu, 4.9% Zn, 32g/t Ag, 0.5g/t Au 1,099,000t @ 2.5% Cu, 5.3% Zn, 30g/t Ag, 0.5g/t Au

* Resources are inclusive of Reserves



Stockman	Total Tonnes	Cu %	Zn %	Ag g/t	Au g/t
Total Ore Reserve	8,432,000	2.3	4.3	39	1.1
Total Resource	13,986,000	2.1	4.3	38	1.0

Reference:

IGO ASX Release 19/10/2012 for Annual Report: Stockman Project Mineral Resource Statement IGO ASX Release 31/01/2013 for Quarterly Activities Report to 31 December 2012 for Ore Reserve Estimate

STOCKMAN PROJECT (IGO 100%)

PERMITTING PROCESS UNDERWAY





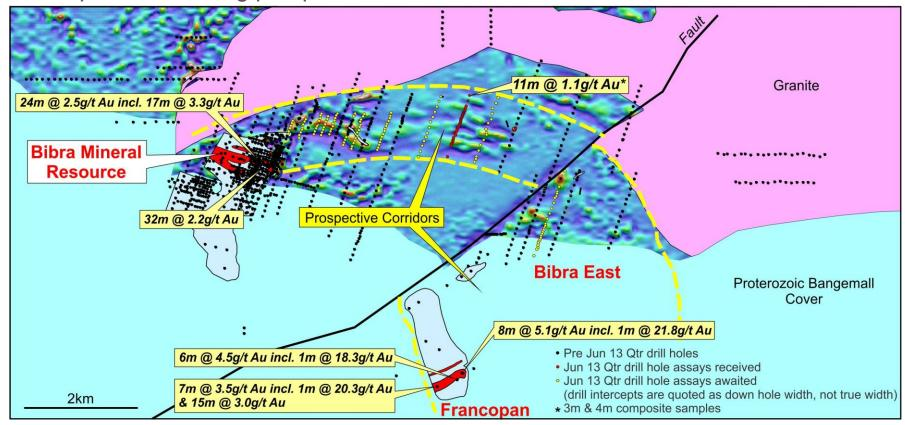
- Two underground mines Wilga and Currawong
- Feeding a 1Mtpa flotation plant over 9 years
- LOM Payable Metals 144,000t Cu, 229,000t Zn, 4.1Moz Ag & 44,000oz Au
- Recent discoveries at Bigfoot and Eureka immediately north of Currawong
- Permitting submission September Qtr 2013

KARLAWINDA GOLD PROJECT (IGO 100%)

Independence Group

NEW GOLD PROVINCE IN IRON ORE COUNTRY

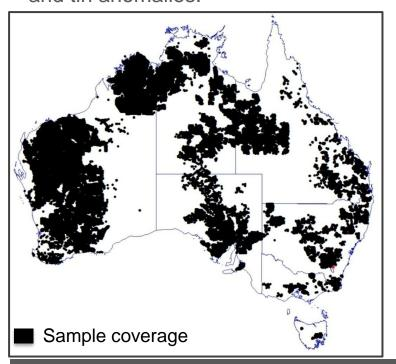
- Mineral Resource 674,300 oz Au (June 2012)
- Potential to increase resources down dip and along strike
- Exploration testing prospective corridors



Reference: IGO 28/06/2012 ASX Release for Karlawinda Gold Project Mineral Resource Estimate

DE BEERS DATABASE (IGO 100%)

- Independence Group
- Long term exploration asset to find new Australian mineral camps.
- 293,000 geochemical samples collected by De Beers over 30 years.
- ➤ IGO analysing samples for 57 elements including Ni, Cu, Pb, Zn, Au, Ag, Pt, Pd, U, rare earths, Sn, Li, K etc.
- Over 49,000 samples analysed to date generating numerous geochemical anomalies.
- IGO has pegged a number of previously unknown gold, copper, zinc and tin anomalies.





Sample storage

No claw-back or royalties in future mineral discoveries


DE BEERS DATABASE (IGO 100%)

UNLOCKING THE POTENTIAL



- De Beers Targets Under Review
 - 57 Gold Anomalies
 - 23 Base Metal Anomalies
 - 14 Other/Strategic Metal Anomalies

Anomalous base metal and sulphur rich gossan found by Independence Group geologists following upstream from a De Beers stream sediment sample



IGO TRANSFORMATION

Independence Group

GROWING A GREAT AUSTRALIAN MINING COMPANY

- > Planning for the Next Ten Years
- Continue and Improve our excellent safety record
- Target low cash costs Long: A\$4.30-4.70lb Ni

Jaguar: A\$0.40-0.60lb Zn

Tropicana: A\$590-630oz Au

- Pay consistent dividends
- Innovation in mining, metallurgy and exploration
- Find the "Big One"
 - New Australian Precious or Base Metal Discoveries



INDEPENDENCE GROUP

CONTACT DETAILS



Perth Office

Chris Bonwick, Managing Director

Suite 4, Level 5, South Shore Centre

85 South Perth Esplanade

South Perth, Western Australia, 6151

PO Box 496, South Perth,

Western Australia, 6951


Telephone: +61 8 9238 8300

Facsimile: +61 8 9238 8399

Email: <u>contact@igo.com.au</u>

Website: <u>www.igo.com.au</u>

ASX Code: IGO





APPENDIX RESERVES AND RESOURCES STATEMENTS



	Mineral Resou	irces 30 June	e 2012			Ore Reser	ve 30 Jun	e 2012	
	Cut	-off 1% Ni				at Eco	nomic Ni Cut-	off	
	Classification	Tonnes	Ni%	Ni Tonnes		Classification	Tonnes	Ni%	Ni Tonnes
LONG	Measured	47,000	3.7	1,700	LONG				
	Indicated	220,000	5.1	11,200		Proven	5,000	3.0	100
	Inferred	167,000	5.1	8,600		Probable	91,000	2.6	2,400
	Total	434,000	5.0	21,500		Total	96,000	2.6	2,500
MORAN	Measured	-	-	-	MORAN				
	Indicated	498,000	7.1	35,300		Proven	-	-	-
	Inferred	11,000	5.3	600		Probable	768,000	4.1	31,700
	Total	509,000	7.0	35,900		Total	768,000	4.1	31,700
VICTOR	Measured	-	-	-	VICTOR				
SOUTH	Indicated	53,000	7.3	3,900	SOUTH	Proven	-	-	-
	Inferred	34,000	1.5	500		Probable	55,000	4.2	2,300
	Total	87,000	5.1	4,400		Total	55,000	4.2	2,300
McLEAY	Measured	49,000	7.2	3,600	McLEAY				
	Indicated	145,000	5.5	7,900		Proven	63,000	2.4	1,500
	Inferred	79,000	4.2	3,300		Probable	139,000	2.8	3,900
	Total	273,000	5.4	14,800		Total	202,000	2.7	5,400
GRAND TOTAL Reference:		1,303,000	5.9	76,600 source and Ore Reserve	GRAND TO	TAL	1,121,000	3.7	41,900





TROPICA	NA GOLE) PROJI	ECT JV									
	Mineral Res	sources			Ore Reserves							
	Decembe	r 2012			June 2011							
			Contained				Contained					
	Tonnes	Grade	Gold		Tonnes	Grade	Gold					
Classification	(Mt)	(g/t) ¹	(Moz) ²	Classification	(Mt)	(g/t) ³	(Moz) ⁴					
Measured	29.8	2.1	2.03									
Indicated	76.4	2.0	4.78	Proven	25.8	2.3	1.90					
Inferred	11.9	2.8	1.08	Probable	30.6	2.0	2.01					
TOTAL	118.0	2.1	7.89	TOTAL	56.4	2.2	3.91					
Notes:												
(1) Cut-off: 0.3g/t Au for	transported and sapro	olite, 0.4g/t Au for tr	ansitional and fresh m	naterial, 1.73 g/t Au undergrou	nd.							
(2) Havana, Tropicana ar	nd Boston Shaker A\$1,	500/oz Au optimisa	tion.									
(3) Cut-off: 0.4g/t Au for	transported and uppe	r saprolite, 0.5g/t A	u for lower saprolite, (0.6g/t Au for saprock, 0.7g/t Au	ı fresh ore.							
(4) A\$1,210/oz Au optim	isation.											
References:	IGO & AGA 4/12/2	2012 ASX Release	for Tropicana Gold F	Project Mineral Resource E	stimate							
	IGO & AGA 27/7/2	2011 ASX Release	for Tropicana Ore Re	eserve Estimate								



JAGUAR	/ BENTL	EY OPE	RAT	ION			JAGUA	AR / BENT	LEY O	PER	ATIC	N	
	Mineral	Ore Reserve 30 June 2012											
	Classification	Tonnes	Cu%	Zn%	Ag g/t	Au g/t		Classification	Tonnes	Cu%	Zn%	Ag g/t	Au g/t
JAGUAR	Measured	429,000	2.5	4.4	61	_	JAGUAR	Proven	73,000	1.9	0.5	15	
	Indicated	129,000	1.8	2.6	32	-	071007111	Probable	6,000	1.5	0.4	10	-
	Inferred	31,000	2.6	2.7	43	-		Total	79,000	1.8	0.4	14	
	Stockpiles	6,000	1.9	3.7	54	-							
	Total	595,000	2.3	3.9	54		BENTLEY	Proven	-	-	-	-	-
								Probable	2,373,000	1.3	8.5	100	0.5
BENTLEY	Measured	-	-	-	-	-		Total	2,373,000	1.3	8.5	100	0.5
	Indicated	2,118,000	1.7	10.5	125	0.7							
	Inferred	795,000	2.5	9.6	160	0.9							
	Stockpiles	1,000	8.0	6.5	66	0.3	GRAND TOT	AL	2,452,000	1.3	8.2	98	
	Total	2,914,000	1.9	10.2	134	0.7							
		Mineral Res	ources - /	August 200)9								
TEUTONIC	Measured	-	-	-	-	-							
BORE	Indicated	946,000	1.7	3.6	65	-							
	Inferred	608,000	1.4	0.7	25	-							
	Total	1,554,000	1.6	2.5	49	-							
GRAND TOTAL		5,063,000	1.9	7.1	99								
Reference:	IGO 19/10/2012 Annua	al Report - Jaguar/	Bentley Oper	ation Mineral I	Resource and O	re Reserve Stat	ement						



STOC	KMAN	PROJ	JEC	T									
Mineral Res	sources 30 Ju	ine 2012						Ore Reserve	January	2013			
	Classification	Tonnes	Cu%	Zn%	Ag g/t	Au g/t		Classification	Tonnes	Cu%	Zn%	Ag g/t	Au g/t
CURRAWONG	Indicated	9,548,000	2.0	4.2	42	1.2		Proven	0	0	0	0	0
	Inferred	781,000	1.4	2.2	23	0.5		Probable	7,333,000	2.2	4.1	40	1.2
	Total	10,329,000	2.0	4.0	40	1.1		Total	7,333,000	2.2	4.1	40	1.2
WILGA	Indicated	2,987,000	2.0	4.8	31	0.5		Proven	0	0.0	0.0	0	0.0
	Inferred	670,000	3.7	5.5	34	0.4		Probable	1,099,000	2.5	5.3	30	0.5
	Total	3,657,000	2.3	4.9	32	0.5		Total	1,099,000	2.5	5.3	30	0.5
GRAND TOTA	AL.	13,986,000	2.1	4.3	38	1.0			8,432,000	2.3	4.3	39	1.1
* Inferred Au g	grades for Wilga												
Reference:	IGO 19/10/2012 A	Annual Report	-Stockn	nan Pro	oject Min	eral Reso	ur	ce Statement					
	IGO 31/01/2013 A	SX Release for	Quarte	rly Act	ivities Re	port to 3	1 D	ecember 2012 fo	Ore Reserv	e Estim	ate		



KARLAWINDA GOLD PROJECT : BIBRA DEPOSIT (INFERRED RESOURCES - JUNE 2012)

Mineralisation Type	Tonnes	Au Grade	Contained Au
minoralisation Type	(Mt)	(g/t)	(oz)
aterite	2.2	1.1	77,100
Jpper Saprolite	0.9	1.1	31,000
ower Saprolite	1.9	1.1	63,600
Fransitional	2.1	1.0	68,200
Sub-total	7.1	1.1	239,900
resh	11.4	1.1	434,300
OTAL INFERRED	18.5	1.1	674,300
eference: IGO 28/06/2012 ASX Release - Bibra Mir	neral Resources Estimate	(Au (oz) figures have been rounded to neare	· · · · · · · · · · · · · · · · · · ·

COMPETENT PERSONS STATEMENTS



Notes:

JORC Code Competent Persons Statements

Exploration Results

The information in this report that relates to Exploration Results is based on information compiled by Mr Christopher Bonwick. Mr Bonwick is a full-time employee of the Company and is a member of the Australasian Institute of Mining and Metallurgy. Mr Bonwick has sufficient experience which is relevant to the style of mineralisation and type of deposit under consideration and to the activity which he is undertaking to qualify as a Competent Person as defined in the 2004 Edition of the JORC Code. Mr Bonwick consents to the inclusion in this report of the matters based on his information in the form and context in which it appears.

Mineral Resource and Ore Reserve Estimates

The information in this report that relates to Mineral Resources or Ore Reserves is a compilation of previously published data for which Competent Persons consents were obtained. Their consents remain in place for subsequent releases by the Company of the same information in the same form and context, until the consent is withdrawn or replaced by a subsequent report and accompanying consent. The information below contains details of the Competent Persons Consents for these Mineral Resources or Ore Reserves.

Tropicana Mineral Resources 4 December 2012

The information in this report that relates to the Tropicana Mineral Resources is based on information compiled by Mr Mark Kent, a full-time employee of AngloGold Ashanti Australia Ltd, who is a member of the Australasian Institute of Mining and Metallurgy. Mr Kent has sufficient experience relative to the type and style of mineral deposit under consideration, and to the activity which has been undertaken, to qualify as a Competent Person (or Recognised Mining Professional) as defined in the 2004 Edition of the JORC Code. Mr Kent consented to the release of this Mineral Resource estimate in the ASX release dated 4th December 2012, based on his information in the form and context in which it appeared in the announcement.

COMPETENT PERSONS STATEMENTS



Notes:

Tropicana Ore Reserves 27 July 2011

In the 27th July 2011 ASX announcement, the information that related to Ore Reserves was based on information compiled by Mr Marek Janas, a former full-time employee of AngloGold Ashanti Limited, who is a member of the Australasian Institute of Mining and Metallurgy. Mr Janas has sufficient experience relevant to the type and style of mineral deposit under consideration, and to the activity which has been undertaken, to qualify as a Competent Person as defined in the 2004 edition of the JORC Code. Mr Janas consented to the release of the Ore Reserve in the ASX announcement dated 27th July 2011, based on his information, in the form and context in which it appeared in the announcement.

Stockman Project Mineral Resource 17 October 2012:

The information in this report that relates to the Stockman Mineral Resources is based on information compiled by Mr Bruce Kendall who is a member of the Australian Institute of Geoscientists and is a full-time employee of the Company. Mr Kendall has sufficient experience which is relevant to the style of mineralisation and type of deposit under consideration, and the activity which he is undertaking, to qualify as a Competent Person as defined in the 2004 edition of the JORC Code. Mr Kendall consented to the inclusion of the Mineral Resource estimate in the Annual Report dated 17 October 2012, based on his information in the form and context in which it appeared.

Stockman Project Ore Reserves 31 January 2013:

The information in this report that relates to the Stockman Project Ore Reserves is based on information compiled by Mr Geoff Davidson. Mr Davidson is a Consultant for Mining And Cost Engineering Pty Ltd and is a Member of the Australasian Institute of Mining and Metallurgy. Mr Davidson has sufficient experience which is relevant to the style of mineralisation and type of deposit under consideration and to the activity which he is undertaking to qualify as a Competent Person as defined in the 2004 Edition of the JORC Code. Mr Davidson consented to the inclusion of the Ore Reserve estimate in the Quarterly report dated 31 January 2013 based on his information in the form and context in which it appeared.

COMPETENT PERSONS STATEMENTS



Notes:

Long Mineral Resources and Ore Reserves 17 October 2012:

Independence Group

The information in this report that relates to the Long Nickel Mine's Mineral Resources is based on information compiled by Ms Somealy Sheppard and Mr Jason Harris. The information in this report that relates to the Long Nickel Mine's Ore Reserves is based on information compiled by Mr Phil Bremner and Mr John Farr. Ms Sheppard is a full-time employee of the Company and is a member of the Australian Institute of Geoscientists. Mr Harris is a consultant for Cube Consulting Pty Ltd and is a member of the Australian Institute of Geoscientists. Mr Bremner is a consultant for Mining One Pty Ltd and is a member of the Australasian Institute of Mining and Metallurgy. Ms Sheppard, Mr Harris and Mr Bremner have sufficient experience which is relevant to the style of mineralisation and type of deposit under consideration and to the activity which they are undertaking to qualify as Competent Persons as defined in the 2004 Edition of the JORC Code. Ms Sheppard, Mr Harris and Mr Bremner consented to the inclusion of the Mineral Resource and Ore Reserve estimates in the Annual Report dated 17 October 2012, based on their information in the form and context in which it appeared.

Jaguar/Bentley/Teutonic Bore Mineral Resources and Ore Reserves 17 October 2012:

The information in this report that relates to the Jaguar and Teutonic Bore Copper-Zinc-Silver Mineral Resources is based on information compiled by Mr Graham Sweetman. The information in this report that relates to the Bentley Mineral Resources is based on information compiled by Ms Michelle Wild. The information in this report that relates to the Jaguar and Bentley Copper-Zinc-Silver Ore Reserves is based on information compiled by Mr Brett Hartmann. Mr Sweetman, Ms Wild and Mr Hartmann are full-time employees of the Company and are members of the Australasian Institute of Mining and Metallurgy. Mr Sweetman, Ms Wild and Mr Hartmann have sufficient experience which is relevant to the style of mineralisation and type of deposit under consideration and to the activity which they have undertaken to qualify as Competent Persons as defined in the 2004 edition of the JORC Code. Mr Sweetman, Ms Wild and Mr Hartmann consented to the inclusion of the Mineral Resource and Ore Reserve estimates in the Annual Report dated 17 October 2012, based on their information in the form and context in which it appeared.

Karlawinda Gold Project Bibra deposit Mineral Resource 28 June 2012

The information in this report that relates to the Bibra deposit Mineral Resource estimate is based on information compiled by Ms Michelle Wild. Ms Wild is a full-time employee of the Company and is a Member of the Australasian Institute of Mining and Metallurgy. Ms Wild has sufficient experience which is relevant to the style of mineralisation and type of deposit under consideration and to the activity which she is undertaking to qualify as a Competent Person, as defined in the 2004 Edition of the JORC Code. Ms Wild consented to the inclusion of the Mineral Resource estimate in the ASX announcement dated 28 June 2012, based on her information in the form and context in which it appeared.