



Creating a leading Australian diversified mining company

WA Mining Club
Peter Bradford – Managing Director / CEO
28<sup>th</sup> May 2015

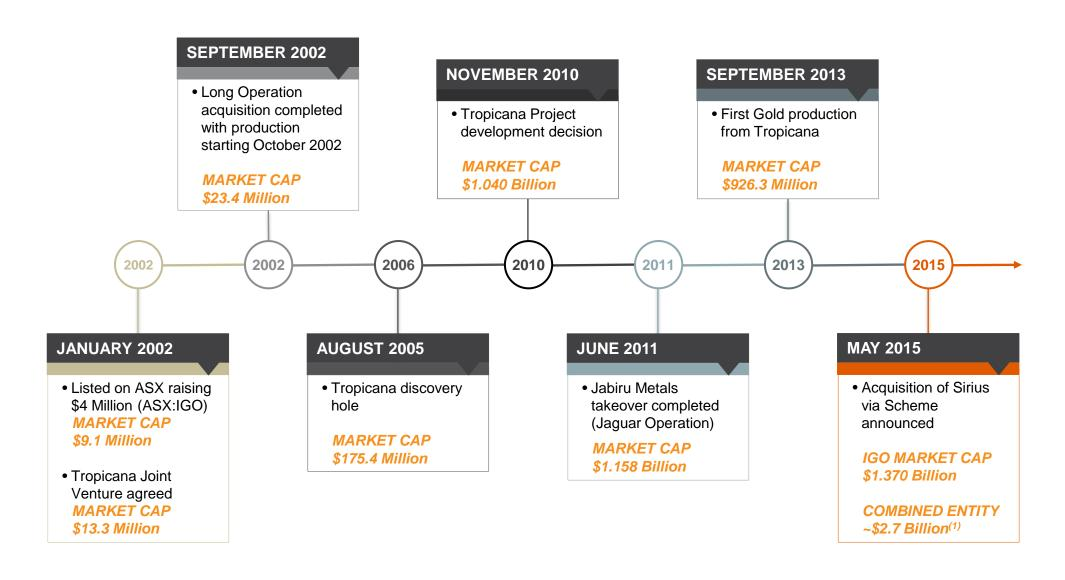
## **Cautionary Notes and Disclaimer**



- This presentation has been prepared by Independence Group NL ("IGO") (ABN 46 092 786 304). It should not be considered as an offer or invitation to subscribe for or purchase any securities in IGO or as an inducement to make an offer or invitation with respect to those securities in any jurisdiction.
- This presentation contains general summary information about IGO. The information, opinions or conclusions expressed in the course of this presentation should be read in conjunction with IGO's other periodic and continuous disclosure announcements lodged with the Australian Stock Exchange (ASX), which are available on the IGO website. No representation or warranty, express or implied, is made in relation to the fairness, accuracy or completeness of the information, opinions and conclusions expressed in this presentation.
- This presentation includes forward looking information regarding future events, conditions, circumstances and the future financial performance of IGO. Often, but not always, forward looking statements can be identified by the use of forward looking words such as "may", "will", "expect", "intend", "plan", "estimate", "anticipate", "continue" and "guidance", or other similar words and may include statements regarding plans, strategies and objectives of management, anticipated production or construction commencement dates and expected costs or production outputs. Such forecasts, projections and information are not a guarantee of future performance and involve unknown risks and uncertainties, many of which are beyond IGO's control, which may cause actual results and developments to differ materially from those expressed or implied. Further details of these risks are set out below. All references to future production and production guidance made in relation to IGO are subject to the completion of all necessary feasibility studies, permit applications and approvals, construction, financing arrangements and access to the necessary infrastructure. Where such a reference is made, it should be read subject to this paragraph and in conjunction with further information about the Mineral Resources and Ore Reserves, as well as any Competent Persons' Statements included in periodic and continuous disclosure announcements lodged with the ASX. Forward looking statements in this presentation only apply at the date of issue. Subject to any continuing obligations under applicable law or any relevant stock exchange listing rules, in providing this information IGO does not undertake any obligation to publically update or revise any of the forward looking statements or to advise of any change in events, conditions or circumstances on which any such statement is based.
- There are a number of risks specific to IGO and of a general nature which may affect the future operating and financial performance of IGO and the value of an investment in IGO including and not limited to economic conditions, stock market fluctuations, commodity demand and price movements, access to infrastructure, timing of environmental approvals, regulatory risks, operational risks, reliance on key personnel, reserve and resource estimations, native title and title risks, foreign currency fluctuations and mining development, construction and commissioning risk. The production guidance in this presentation is subject to risks specific to IGO and of a general nature which may affect the future operating and financial performance of IGO.
- Any references to Mineral Resource and Ore Reserve estimates should be read in conjunction with IGO's 2014 Mineral Resource and Ore Reserve announcement dated 28 August 2014 (excluding Stockman Ore Reserves) and Stockman Optimisation Study announcement dated 28 November 2014 (updated Stockman Ore Reserves), and lodged with the ASX, which are available on the IGO website.
- Any references to Mineral Resource and Ore Reserve estimates for SIR should be read in conjunction with SIR's ASX announcement dated 14 July 2014.
- All currency amounts in Australian Dollars (AUD) unless otherwise noted.
- Cash Costs are in AUD and reported inclusive of royalties and after by-product credits on per unit of payable metal basis.
- IGO reports All-in Sustaining Costs (AISC) per ounce of gold in AUD for its 30% interest in the Tropicana Gold Mine using the World Gold Council guidelines for AISC. The World Gold Council guidelines publication was released via press release on 27th June 2013 and is available from the World Gold Council's website.

## **A Brief History**





## **Corporate Snapshot**



**Key Highlights** 



**Leading ASX200 Gold and Base Metals Producer** 

**Quality Assets with Tier 1 Gold Asset (Tropicana)** 

**Strong Cash Flow and Balance Sheet** 

**Demonstrated Consistent Operational Performance** 

Strong Focus on Return to Shareholders Including Stated
Dividend Policy

**Current Australian Focus** 

#### Financial Snapshot to 31 March 2015

YTD FY15	YTD FY14	Change
\$380M	\$292M	30%
\$175M	\$100M	75%
\$69M	\$34M	103%
\$157M	\$79M	99%
\$100M	\$0M	NA
\$110M	\$47M	134%
(\$1M)	(\$50M)	98%
	\$380M \$175M \$69M \$157M \$100M \$110M	\$380M \$292M \$175M \$100M \$69M \$34M \$157M \$79M \$100M \$0M \$110M \$47M

- (1) Includes refined bullion of \$6.8M at end of March 2015
- (2) Adjusted for voluntary change in exploration and evaluation expenditure accounting policy

#### **Stated Strategy for Growth**

"IGO will continue to build sustained growth through the targeting of projects that have scale, high margin and long-life potential through further exploration, situated in low-risk mining jurisdictions."

## **Tropicana: Producing Tier 1 Gold Project**





#### **Proximal to Nova**

- One of best virgin Australian gold discoveries since 2000
- Low cost with 9 year mine life
- 3.6Moz Ore Reserves, 7.5Moz Resources<sup>(1)</sup>
- FY2015 Guidance
  - 144,000 to 153,000oz Au (IGO 30% share)<sup>(2)</sup>
  - Average Cash Cost of \$590 to \$630/oz Au
  - AISC of \$770 to \$830/oz Au
- JV Partner: AngloGold Ashanti



- Open Pit mining with LOM strip ratio of 5.4:1
- Exploration upside
  - Resource extension
  - Near mine
  - Regional
- Ni / Cu prospectivity with IGO earning 70% at two joint ventures for \$6M over 4 years



<sup>(1)</sup> As at 30th June 2014 – See ASX Announcement dated 28th August 2014. entitled '2014 Mineral Resources and Ore Reserves Update'. Tropicana reserves and resources quoted on a 100% basis.

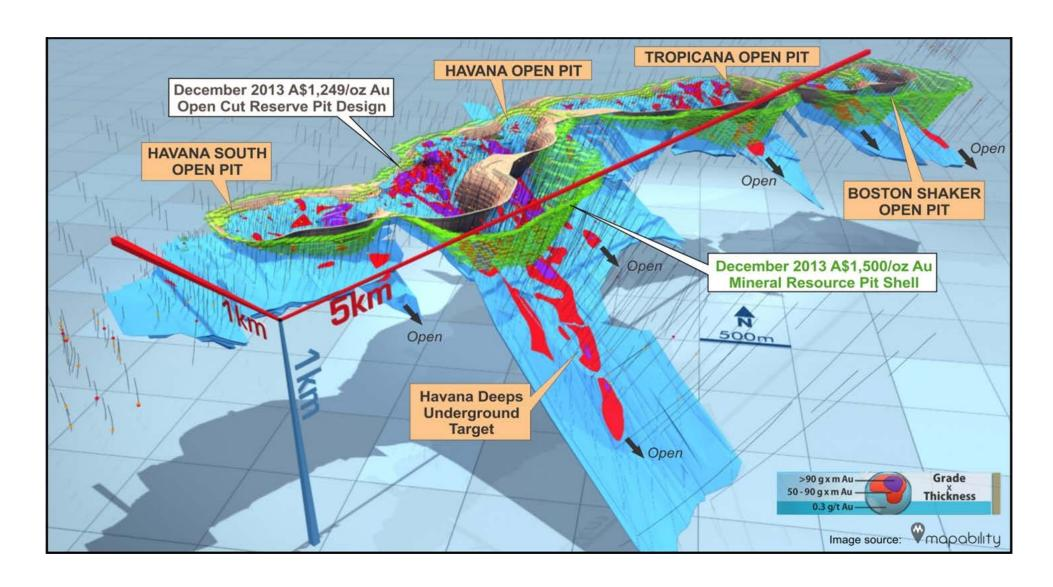
<sup>(2)</sup> Based on total of 480,000 to 510,000oz AU (100%)

## **Tropicana: Producing Tier 1 Gold Project**





#### 3.6Moz Reserves Optimised at A\$1,249/oz

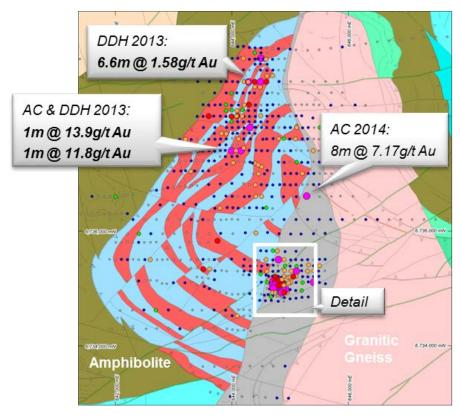


## **Tropicana: Producing Tier 1 Gold Project**

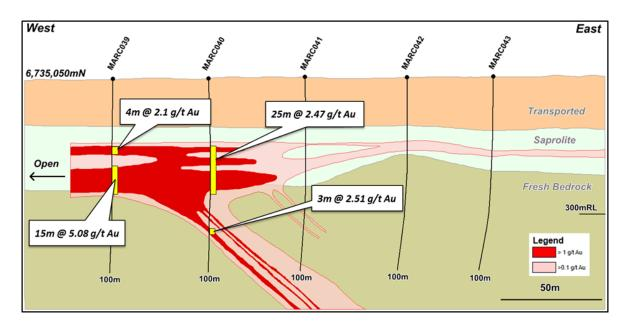




#### **Delivering Near Mine Exploration Success - Madras**



Regional Geology Map



Cross Section - Madras

## **Jaguar & Long: High Margin Producing Assets**



#### **Jaguar**

- High grade underground Zn / Cu VMS deposit
- Significant improvement in operation over last
   1-2 years
- FY2015 Guidance
  - 44-48kt contained Zn and 7.0-8.0kt contained Cu
  - Cash Cost of \$0.30 to \$0.50/lb Zn
- Significant exploration upside: in mine, near mine and regionally

#### Long

- High grade underground Nickel (3.8%)
- High margin and consistent performer
- FY2015 Guidance
  - 9,500 10,500t contained nickel
  - Cash Cost of \$4.10 to \$4.50/lb Ni
- Track record of replacing production with new reserves
- Solid brownfields targets currently being tested



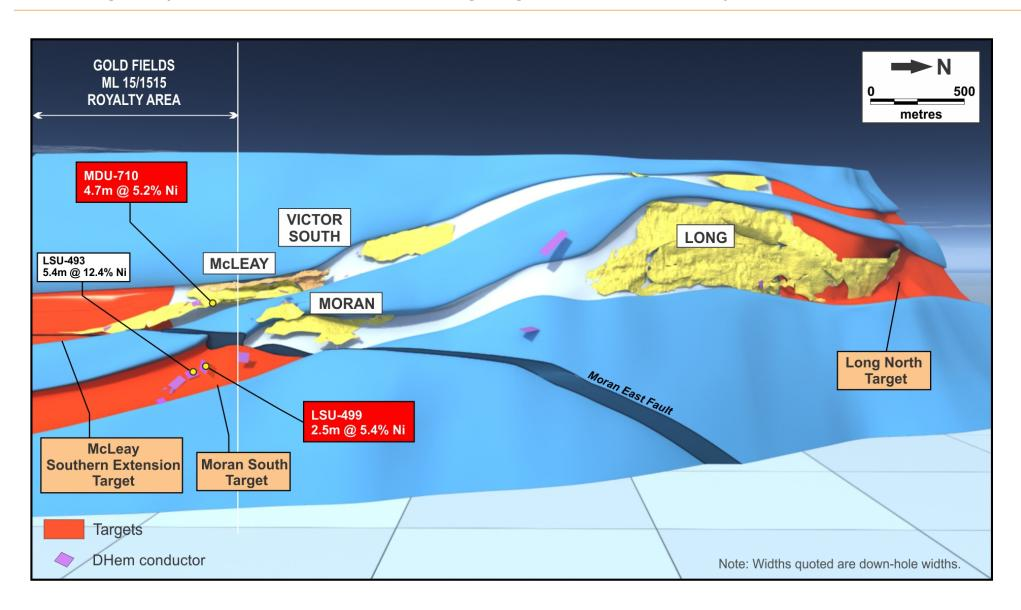




## **Long Operation**



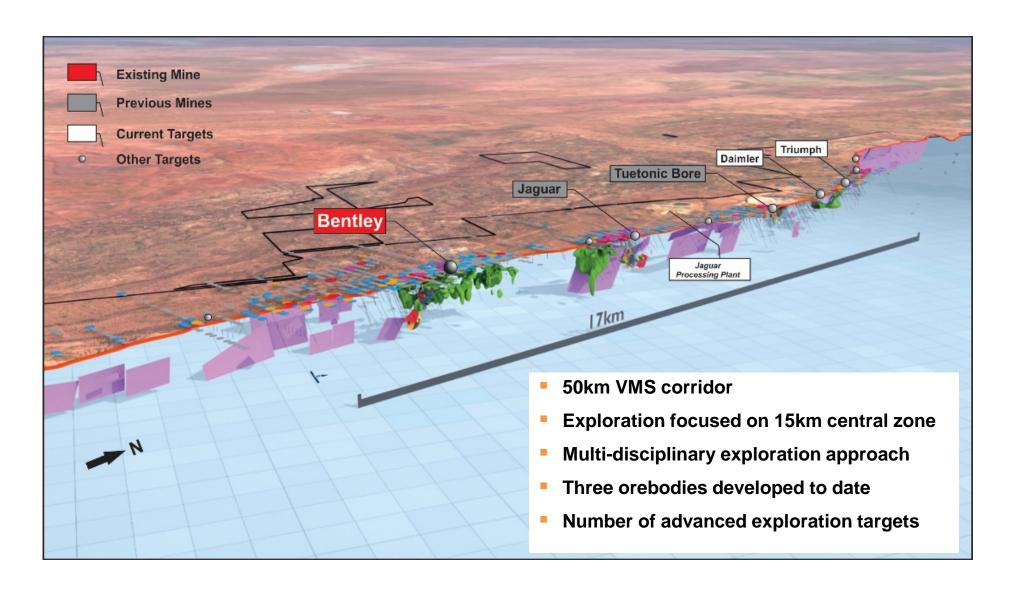
#### Continuing to replace resources and reserves targeting extensions to McLeay and Moran



## **Jaguar Operation**



#### A VMS Camp – committed to the discovery of a new orebody





# We will be a diversified mining company delivering superior returns for all stakeholders

## **Key Criteria for Target Opportunities**



#### **The Four Targeted Criteria**

V	High Margin	<ul> <li>Bottom third cost curve (minimum all in sustaining cash margin of 25% and above)</li> </ul>
	Scale	<ul> <li>Minimum size of each operation of \$200M pa revenue</li> <li>Equates to 130,000 oz pa Au, 30,000 tpa Cu, 15,000 tpa Ni or 80,000 tpa Zn</li> <li>Scale that provides global relevance with potential to become an ASX/S&amp;P 100 company</li> </ul>
V	Long Mine-Life	<ul> <li>Reserve life of minimum seven years for group</li> <li>Significant opportunity for exploration potential</li> </ul>
	Low-Risk Jurisdictions	<ul> <li>Low risk jurisdiction</li> <li>Proximity of assets providing business simplicity</li> </ul>

## **Transaction Highlights**






#### Creating a leading Australian diversified mining company with a market cap of ~\$2.7 billion<sup>(1)</sup>

- Clear strategic rationale for transaction
  - Acquisition of SIR is consistent with IGO's clearly defined growth strategy
  - Crystallises significant near term value for SIR shareholders, while retaining ongoing exposure to Nova
  - Combines SIR's near term development asset with IGO's strong current cash flows.
- Portfolio of high quality assets (margin, mine life, jurisdiction and relevancy)
- Transaction unanimously recommended by SIR Board<sup>(2)</sup> and supported by 34.59% shareholder, Mark Creasy
- Merged entity has potential to become an ASX/S&P 100 company, with opportunity for re-rating


#### **Current Cash flow**



**Diversification** 



#### Cash flow growth



 Pro forma based on SIR and IGO market capitalisation as at 22 May 2015

(2) The Board of Sirius has unanimously recommended that all Sirius shareholders vote in favour of the Transaction Resolutions, in the absence of a superior proposal (Refer to the ASX announcement for further details).

## **Transaction Summary**





- Transaction implemented via two inter-conditional Schemes of Arrangement<sup>(1)</sup> whereby SIR shareholders receive:
  - √ 0.66 IGO shares and 52¢ in cash per SIR share
  - ✓ A shareholding in S2 Resources containing Polar Bear & Scandinavian assets on the basis of circa 1 new S2 share for 2.5 SIR shares held
- Values SIR at \$1.8 billion, implied offer price of \$4.38 per share excluding
   S2 Resources<sup>(2)</sup>
  - √ 35% premium to closing price on 22 May 2015, 46% premium to onemonth VWAP and 47% premium to two-month VWAP<sup>(3)</sup>
- 34.59% shareholder, Mark Creasy has advised that the entities he controls intend to vote in favour of the Schemes, in the absence of a superior proposal
- SIR Board unanimously recommends the transaction and intends to vote in favour of the Schemes, in the absence of a superior proposal and subject to a favourable opinion from the Independent Expert
- Two SIR directors, Mark Bennett and Neil Warburton, to join IGO Board
- SIR shareholder meetings to approve Schemes expected in August 2015







<sup>(1)</sup> Share Scheme and Demerger Scheme

<sup>(2)</sup> Based on IGO closing price of \$5.85 on 22 May 2015

#### **Creating a Leading Australian Diversified Mining Company**





#### **Strategic**

## Makes strong strategic sense on multiple levels

- Directly aligned with IGO's acquisition strategy and criteria
- Nova is a WA asset allowing IGO to diversify asset base without taking on new jurisdictional risk
- Consolidate the highly prospective Fraser Range and Tropicana belts
- Long-term fundamentals for copper & nickel price remain strong
- Future cash profile of SIR is highly complementary to IGO cash flows
- Transforms IGO's profile into a long-term growth and yield investment

#### Scale

## Creates a ~\$2.7 billion diversified mining company

- Significant reserve base
- Potential to move company into a higher index with associated increased investor interest
- Enhanced ability to attract investment interest from overseas
- Ongoing capacity to make further accretive acquisitions
- Leading WA diversified producer
- Substantially increases average reserve life of IGO assets

#### **Supported**

## Strong support for transaction

- Transaction has support of SIR major shareholder – Mark Creasy
- Unanimously recommended by boards of directors of both companies
- SIR and IGO management and boards share common vision for combined business and strategic rationale for transaction
- Two SIR board members to join IGO board

#### Value

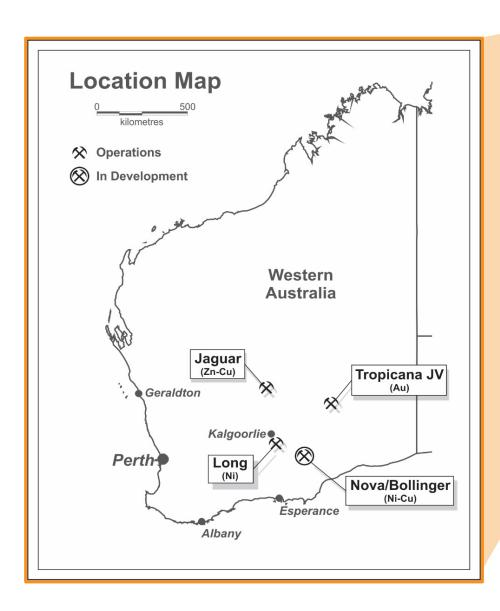
## Delivers significant value to shareholders of both parties

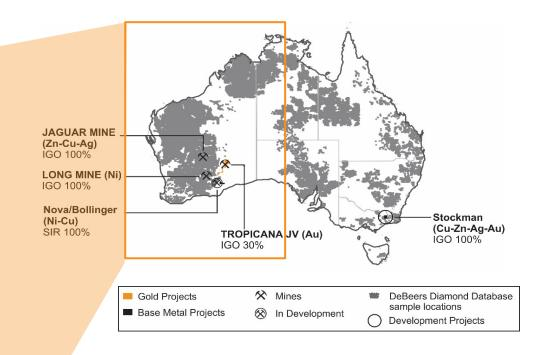
- SIR shareholders receive attractive premium and access to IGO dividend (1)
- SIR shareholders are able to roll shares into a larger, more diversified and dividend paying entity that continues to have significant exposure to Nova
- SIR shareholders receive shares in S2 Resources
- IGO balance sheet remains strong
- IGO cash generation and dividend stream continues

## A focussed portfolio









"This transaction brings together the producing assets of Independence and the near production asset of Sirius."

Mark Creasy, 25 May 2015

## Nova – A Tier 1 Asset in Development





#### **Globally significant Ni-Cu discovery**

- Located 350km from Esperance and Kalgoorlie
- DFS completed in June 2014 and mining lease granted in August 2014
- Initial 10 year mine plan to produce an average 26ktpa Ni, 11.5ktpa Cu and 850tpa Co in concentrate after project ramp up
- Ultra clean Ni & Cu concentrates with exceptional Fe:MgO ratio
- Capital cost of \$443M fully funded with cash and \$440M project finance facility

- Project construction commenced in January 2015
- Project significantly de-risked with major construction and offtake contracts committed or at an advanced stage of negotiation
- Current site works include:
  - Box cut and portal development
  - Tailings storage facility construction
  - Road construction
  - Aerodrome construction
  - Accommodation village construction







#### Nova – A World Class Ni-Cu Mine

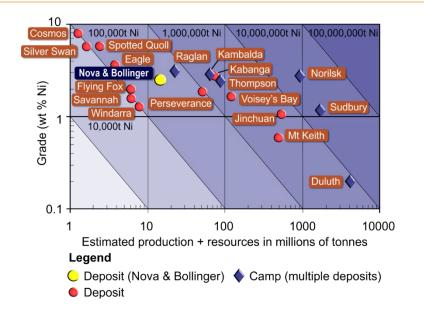




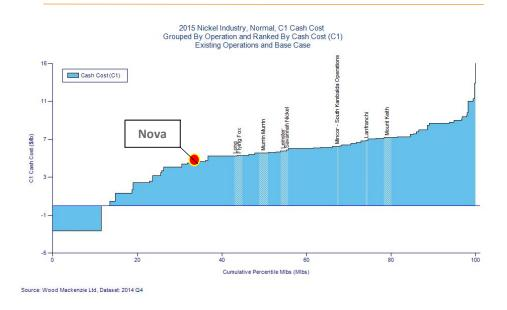
#### High margin asset

- DFS forecast C1 cash cost of US\$1.50/lb (based on 100% payability) (1)
- DFS forecast all-in-sustaining cash cost of US\$2.09/lb (based on 100% payability)
- Positions Nova-Bollinger as 12th lowest cost nickel asset in the world
- Lowest cost nickel asset in Australia
- Will be profitable at all points in the commodity price cycle
- Low cost structure driven by a combination of grade, ore body shape and orientation, geotechnical conditions, and proposed scale of operation

#### **Grade and size**



#### Nickel cost curve

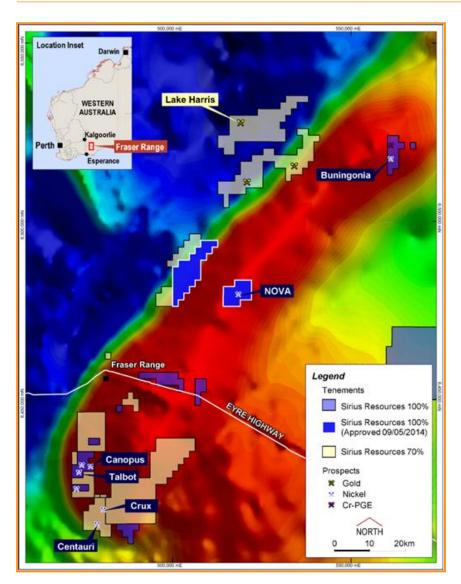


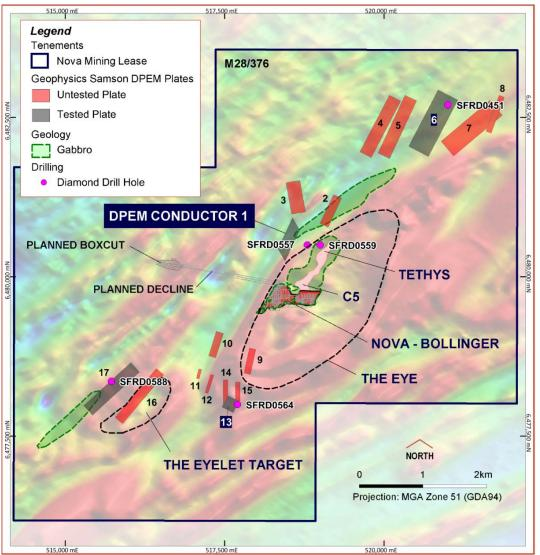
## **Fraser Range exploration**





#### **Expected to unlock additional value**





## **High margin assets**





	Tropicana	Jaguar	Long	Nova (SIR)	Stockman
Ownership	30%	100%	100%	100%	100%
Location	Western Australia	Western Australia	Western Australia	Western Australia	Victoria
Stage	Production	Production	Production	Construction	Permitting
Mine Type	Open Pit	Underground	Underground	Underground	Underground
Commodity	Au	Cu/Zn	Ni	Ni/Cu	Cu/Zn
Resources <sup>(1)(2)</sup> (contained metal)	115.7Mt@2.03g/t Au for 7.54 Moz Au	4.4Mt@1.6% Cu 6.5% Zn for 70.5 kt Cu and 286.6 kt Zn	1.4Mt @ 5.3% Ni for 73.4 kt Ni	14.3Mt@2.3% Ni 0.9% Cu for 325 kt Ni and 134 kt Cu	14Mt@2.1% Cu 4.3% Zn for 293.4 kt Cu and 600.7 kt Zn
Reserves <sup>(1)(2)</sup> (contained metal)	53.3Mt @2.08g/t Au for 3.56 Moz Au	1.3Mt@1.8% Cu 10.1% Zn for 23.1 kt Cu and 129.9 kt Zn	0.74Mt @ 4.0% Ni for 29.9 kt Ni	13.1Mt@2.0% Ni 0.8% Cu for 273 kt Ni and 112 kt Cu	9Mt@2.1% Cu 4.3% Zn for 189.0 kt Cu and 405.0 kt Zn
Mine Life (years)	9	3	3	10	8
FY15 Production <sup>(3)</sup>	148,000	46kt Zn + 7.5kt Cu	10kt Ni	NA	NA
FY15 Cash Costs <sup>(4)</sup>	\$610/oz	\$0.40/lb Zn	\$4.30/lb Ni	NA	NA
Start-up Capex	NA	NA	NA	\$443M	\$202M

<sup>(1)</sup> IGO reserves and resources as at 30<sup>th</sup> June 2014 – See IGO ASX Announcements dated 28<sup>th</sup> August 2014 (excl. Stockman) and 28 November 2014 (Stockman). For full details and competent person statement see IGO May 2015 Investor Presentation released to ASX. Tropicana reserves and resources quoted on a 100% basis.

<sup>(2)</sup> SIR reserves and resources as at July 2014 and May 2014 respectively – See SIR ASX Announcement dated 14 July 2014. For full details and competent person statement see SIR's RIU Presentation released on 18 May 2015

<sup>(3)</sup> As at 30 June 2015

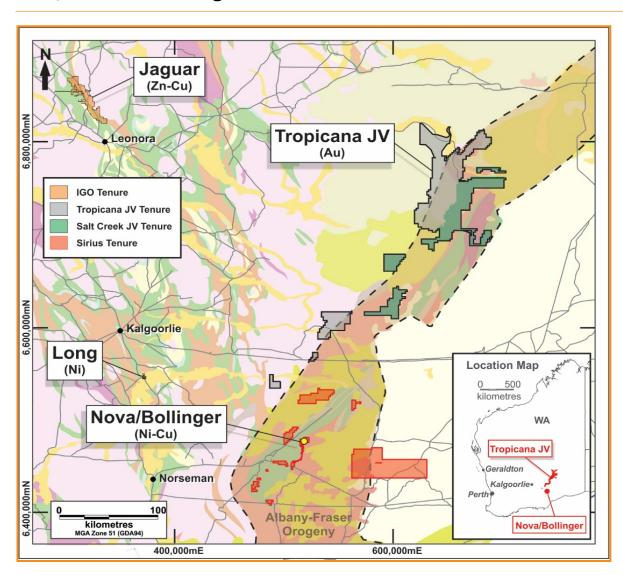
<sup>(4)</sup> Mid-point of FY15 contained metal production and cash cost guidance

## **Exploration: Consolidation of Fraser Range – Tropicana Belts**





#### IGO / SIR land holding



- Dominant land position
- Allows a focused and efficient exploration effort
- Both provinces under-explored

"The shareholders of the merged entity will be exposed to the unrealised exploration potential of both the Fraser Range and the Tropicana belts."

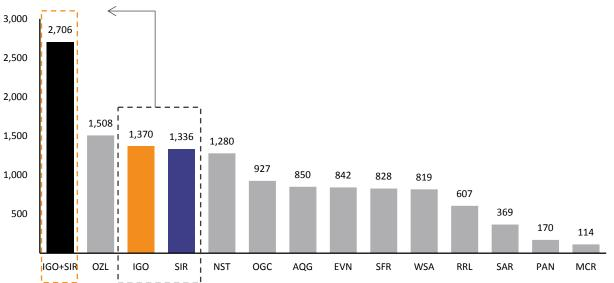
Mark Creasy, 25 May 2015

## **Greater scale & liquidity**

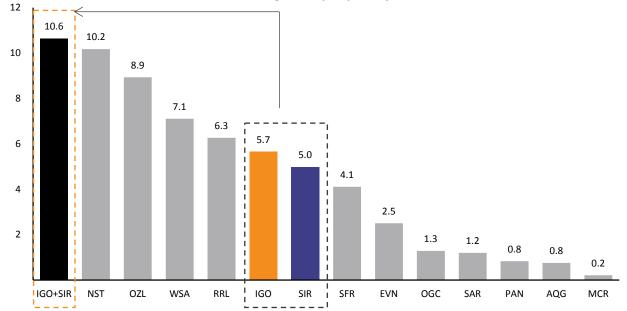








#### Pro forma LTM average daily liquidity<sup>(1)(2)</sup> (A\$M)



- Significantly greater scale than its listed peers
- Becomes one of the most liquid mid-cap resource companies on ASX
- Potential to leverage off greater scale to grow value for shareholders
- Provides market relevance at a global level with potential to become an ASX/S&P 100 company

Source: Datastream

(1) As at close of 22 May 2015

(2) SIR market cap includes 70.6M shares to be released from escrow on 30 May 2015

Source: IRESS

1) Average daily on-market value traded over the last twelve

months up to and including 22 May 2015
2) ASX and Chi-X on-market value traded

Page 22

### **Board of Directors**







Peter Bilbe
B.Eng. (Mining) (Hons), MAusIMM
Non-executive Chairman



**Neil Warburton**Mining Engineer, FAusIMM
Non Executive Director



Peter Bradford
BAppSc Metallurgy, FAusIMM
MD and CEO



**Keith Spence**BSc (Geophysics) (Hons)
Non-Executive Director



Mark Bennett BSc (geology), PhD, MAusIMM Non Executive Director



**Geoff Clifford**BBus, FCPA, FGIA, FAICD
Non-Executive Director



Peter Buck
M.Sc. (Geology), M.AusIMM
Non-Executive Director

## **Summary of Transaction**





Creation of a leading Australian diversified mining company with a market cap of ~\$2.7 billion<sup>(1)</sup>

- Clear strategic rationale for transaction
  - Acquisition of SIR is consistent with IGO's clearly defined growth strategy
  - ✓ Crystallises significant near term value for SIR shareholders, while retaining ongoing exposure to Nova
  - ✓ Transaction combines SIR's near term development asset with IGO's strong current cash flows
- Portfolio of high quality assets (margin, mine life, jurisdiction and relevancy)
- Transaction unanimously recommended by SIR Board and well supported by all parties
- Merged entity has potential to become an ASX/S&P 100 company with opportunity for re-rating

Mark Creasy commented: "The combination of current and future cash flows and diversification of commodities will create a substantial producer that will better be able to manage any increase in volatility in capital and commodity markets."

## Conclusion

















**Creation of a leading Australian diversified mining company** 

Low risk jurisdiction with proximity of assets providing business simplicity

**High-margin quality assets** 

Long life of mines with significant exploration potential

Scale that provides global relevance with potential to become an ASX/S&P 100 company

**Retains Strong Balance Sheet** 

## **Competent Persons Statement**



#### **Independence Group NL**



#### **Exploration Results**

The information in this report that relates to Exploration Results is a compilation of previously published data for which Competent Persons consents were obtained. Their consents remain in place for subsequent releases by the Company of the same information in the same form and context, until the consent is withdrawn or replaced by a subsequent report and accompanying consent. The information in this report has been extracted from the IGO ASX Quarterly Activities Report dated 22 March 2015 and is available on the IGO website www.igo.com.au. The Company confirms that it is not aware of any new information or data that materially affects the information included in the original market announcement and that all material assumptions and technical parameters underpinning the estimates in the market announcement continue to apply and have not materially changed. The Company confirms that the form and context in which the Competent Person's findings are presented have not been materially modified from the original market announcement.

#### **Resources and Reserves**

The information in this report that relates to Mineral Resources or Ore Reserves is a compilation of previously published data for which Competent Persons consents were obtained. Their consents remain in place for subsequent releases by the Company of the same information in the same form and context, until the consent is withdrawn or replaced by a subsequent report and accompanying consent. The information in this report has been extracted from the IGO ASX Releases for Mineral Resources and Ore Reserves dated 28 August 2014 (excluding Stockman Ore Reserves) and 28 November 2014 (Stockman Ore Reserves only), and are available on the IGO website www.igo.com.au. The Company confirms that it is not aware of any new information or data that materially affects the information included in the original market announcements and that all material assumptions and technical parameters underpinning the estimates in the market announcements continue to apply and have not materially changed. The Company confirms that the form and context in which the Competent Person's findings are presented have not been materially modified from the original market announcements.

#### Sirius Resources NL



#### **Definitive Feasibility Study**

The information referred to in this presentation is based on the Nova Definitive Feasibility Study (DFS) and on the maiden Ore Reserve estimate as described in the ASX release of 14th July 2014. A small part of the life of mine plan is based on Inferred Mineral Resources. There is a low level of geological confidence associated with Inferred Mineral Resources and there is no certainty that further exploration work will result in the conversion of Inferred Mineral Resources to Indicated Mineral Resources, Probable Ore Reserves, or that the production target itself will be realised. The Inferred Resources referred to comprise less than 8% of the total resource tonnes and less than 4% of the nickel metal in the life of mine plan. Unless otherwise stated all cashflows are in Australian dollars, are undiscounted and are not subject to inflation/escalation factors and all years are calendar years. Sirius Resources has concluded it has a reasonable basis for providing the forward looking statements included in this presentation. Sirius Resources has prepared this presentation based on information available to it at the time of preparation. No representation or warranty, express or implied, is made as to the fairness, accuracy or completeness of the information, opinions and conclusions contained in the presentation. To the maximum extent permitted by law, Sirius Resources, its related bodies corporate (as that term is defined in the Corporations Act 2001 (Cth)) and the officers, directors, employees, advisers and agents of those entities do not accept any responsibility or liability including, without limitation, any liability arising from fault or negligence on the part of any person, for any loss arising from the use of the Presentation Materials or its contents or otherwise arising in connection with it.